


ELA & Literacy Curriculum




Unit 6 Workbook





GRADE 2



Unit 6 Workbook

Skills Strand GRADE 2

Core Knowledge Language Arts® New York Edition



Creative Commons Licensing

This work is licensed under a Creative Commons Attribution-NonCommercial-ShareAlike 3.0 Unported License.



You are free:

to Share — to copy, distribute and transmit the work to \mathbf{Remix} — to adapt the work

Under the following conditions:

Attribution — You must attribute the work in the following manner:

This work is based on an original work of the Core Knowledge® Foundation made available through licensing under a Creative Commons Attribution-NonCommercial-ShareAlike 3.0 Unported License. This does not in any way imply that the Core Knowledge Foundation endorses this work.

Noncommercial — You may not use this work for commercial purposes.

Share Alike — If you alter, transform, or build upon this work, you may distribute the resulting work only under the same or similar license to this one.

With the understanding that:

For any reuse or distribution, you must make clear to others the license terms of this work. The best way to do this is with a link to this web page:

http://creativecommons.org/licenses/by-nc-sa/3.0/

Copyright © 2013 Core Knowledge Foundation www.coreknowledge.org

All Rights Reserved.

Core Knowledge Language Arts, Listening & Learning, and Tell It Again! are trademarks of the Core Knowledge Foundation.

Trademarks and trade names are shown in this book strictly for illustrative and educational purposes and are the property of their respective owners. References herein should not be regarded as affecting the validity of said trademarks and trade names.

Unit 6 Workbook

This Workbook contains worksheets that accompany many of the lessons from the Teacher Guide for Unit 6. Some of the worksheets in this book do not include written instructions for the student because the instructions would have contained nondecodable words. The expectation is that teachers will explain these worksheets to the students orally, using the guidelines in the Teacher Guide. The Workbook is a student component, which means that each student should have a Workbook.

Dear Family Member,

Below you will find the spelling words for this unit. You will notice that there are 20 words. Additionally, we are teaching your child to take the next step in alphabetizing by alphabetizing words to the second letter. We will be working on this skill throughout this unit. Your child will see the practical application of this skill as we learn to use a glossary in this unit.

Additionally, in this unit we will introduce nonfiction reading through a series of American history chapters about the War of 1812. Much later in the unit we will be learning how to write a research report.

noise	night	kneel	wrinkle	ripple
ferret	whistle	window	western	jungle
jolly	ginger	gentle	margin	photo
dolphin	graph	finish	traffic	

Tricky Word: Britain

Read these words that have the /f/ sound spelled 'ph'. Then, circle the letters that stand for the /f/ sound in each word.

phone	phrase	graph	sphere
dolphin	triumph	orphan	phantom
paragraph	alphabet	photograph	emphasize
physical	atmosphere	pharmacy	elephant
homophone	telephone	microphone	Joseph
amphibian	apostrophe	geography	biography

Fill in the Blanks

Use the best word from the box to complete each sentence.

	photograph	homophones	amphibian	trophy
	alphabet	paragraph	telephone	dolphin
1.	Philip answ	ered the		
2.	'Z' is the las	st letter in the		·
3.	Ralph saw a	ι	swir	mming in the sea.
4.	Sophie took her camera.	this		of her sister with
5.	Stephanie w story.	vrote the first		of the
6.	Randolph v	von a		
7.	"Road" and	"rode" are		·
8.	A frog can l	ive on land or in t	he water. It is a	ın

Parts of Speech

For each sentence, circle the common noun; draw a box around the proper noun; draw an arrow from the adjective to the noun that it describes. Draw a wiggly line under the verb.

1	C·	Г	•	1	$^{\circ}1$
1.	Sisters	Forever	is a	pood	film.
- •	010010			ח ייי	



2. It will be a sunny day on Monday and Tuesday.



3. The class sang the patriotic tune, "Yankee Doodle."



4. King Henry wore a gold crown.



5. We planned a family trip to New York City for June and July.



6. Miss Andrews, our math teacher, lives on Duncan Street.



7. The older boys are at Rock Creek Park.

8. Jason ate a yummy hamburger at Smith's Burger House.

2	1 ~	∽ 1	1	0

Draw a circle around the correct tense.

1.	The little cub will grow into a fierce lion.	past	present	future
2.	Rachel looks at the menu.	past	present	future
3.	Robert will remove the blue sheets from the bed.	past	present	future
4.	I told the truth.	past	present	future
5.	The boys formed three teams.	past	present	future
6.	Dad will purchase a new jacket.	past	present	future
7.	Sylvia ate a banana this morning.	past	present	future
8.	Janet rides the bus home every day.	past	present	future
9.	Matt enjoyed the show.	past	present	future
10.	Tim caught a fly ball at the baseball game.	past	present	future

Alphabetize Words



Read the words in the box aloud to a family member. When there are two words that start with the same letter, underline the second letter in each word. Then, write the words in alphabetical order.

noise night kneel wrinkle ripple	ferret whistle window western jungle
1	1
2	2
3	3
4	4
5	5
jolly ginger gentle margin photo	dolphin graph finish traffic Britain
margin photo	traffic Britain
margin photo 1	traffic Britain 1
margin photo 1 2	traffic Britain 1 2

Scavenger Hunt

Write a number beside each statement. You will use some numbers more than once.

- 1. You would find facts about the life of a person in this kind of book.
- 2. This kind of book would tell you many facts about things that happened in the past. _____
- 3. If you wanted to find out about animal habitats, you would look in this kind of book. _____
- 4. You would find mostly maps in this book. _____
- 5. This is generally printed every day and has articles about the news and sports. _____
- 6. You would find a book about Martin Luther King Jr. here. _____
- 7. This might be printed weekly or monthly and has articles about different topics. _____
- 8. If you were looking for the location of a country or city, you would look here. _____
- 9. If you wanted to know about the life cycle of a honeybee, you would look here. _____
- 10. If you wanted to know which team won yesterday's baseball game, you would look here. _____

Sound Comparison

Do the bolded letters stand for the same sound? Write yes or no.

1.	tro ph y	f unny	
	1	•	

Fill in the Blanks

Use the best word from the box to complete each sentence.

	gopher	trophy	graph	paragraph	write
	wrap	wrist	wren	knee	knife
1.	Would y	ou help me		the g	ift for Dad?
2.	I won a _		at	the spelling bee	2.
3.		ound holes.	is a sma	ll animal that li	ves in
4.	Could I	use the		to cut the	cake?
5.	Will you		a 1	thank you note	to Grandma?
6.	He broke	e his		when he fell w	hile skating.
7.	Our teac		o write a		about
8.	In math,	we are learnin	g to read a b	oar	·
9.	A small _		fle	ew by the windo	ow.
10		scrape your ht in the roseb		wher	n your leg

Practice 'ph'



Use the words in the word box and the clues to complete the crossword puzzle.

phone	dolphin	alphabet	sphere	orphan
gopher	graph	photo	asphalt	hyphen

Across

- 3. A bar _____
- 5. A cell _____
- 7. A child whose parents are no longer alive
- 8. Your ABCs
- 9. Round ball
- 10. Little tiny line between words (e.g., Smith-Jones)

Down

- 1. Small burrowing animal
- 2. Another word for a picture taken with a camera
- 4. Another word for pavement
- 6. Mammal that swims in the sea



											1
							2	3	4		
					5						
										'	
					6		7				
				8							
			9								
				,				•			
10											
	•	•		•		•					

Name _____

3.1

Fill in the Blanks

Use the best word from the box to complete each sentence.

thread		spread	meant	dead	bread
b	reakfast	feather	dread	head	lead
1.	Would yo	ou		butter on the	e toast?
2.	Ι		to pick up	the paper bu	ut I forgot it.
3.		•	rummer with l		some of the
4.	Му		is hurti	ng from the l	oud noise.
5.	I like		and ja	am for a snac	k.
6.	<u>-</u>	fixed the rip	in my pants w 	vith a needle	
7.	Most peo	ple		_ going to th	e dentist.
8.	Do you l	ike eggs and b	eacon for		
9.	I found t next to a			of a bird out	eside
10.	The pipe	s were made o	of	•	

Fiction or Nonfiction?



Based on what you have learned about fiction and nonfiction, decide whether the following titles are more likely to be fiction or nonfiction. Circle "Fiction" or "Nonfiction" for each title.

1.	The True Book of Bird Facts	Fiction / Nonfiction
2.	Fluffy the Bunny Rabbit Visits the City	Fiction / Nonfiction
3.	The Biography of James Madison	Fiction / Nonfiction
4.	The History of the United States	Fiction / Nonfiction
5.	The Cat Bandit	Fiction / Nonfiction
6.	Mary's Little Lamb Goes to School	Fiction / Nonfiction
7.	The Atlas of South American Countries	Fiction / Nonfiction
8.	Sir Gus	Fiction / Nonfiction
9.	The Three Little Pigs	Fiction / Nonfiction
10.	The Solar System	Fiction / Nonfiction

Name _____

5.1

Spelling Assessment

1. ______ 11. _____

2. ______ 12. _____

3. ______ 13. _____

4. ______ 14. _____

5. ______ 15. _____

6. ______ 16. _____

7. ______ 17. _____

8. ______ 18. _____

9. ______ 19. _____

10. _____

Tricky Word:

\$ <					
	1.				
	2.				

3.

Trouble with the British

- 1. Who was the president of the United States in 1812?
 - A. George Washington
 - B. James Madison
 - C. Napoleon

Page _____

- 2. Why were many Americans angry with the British in 1812?
 - A. The British forced some American men to serve in the British Navy.
 - B. The British forced some French men to serve in the British Navy.
 - C. The British forced some Native Americans to serve in the British Navy.

Page _____

- 3. What is another reason many Americans were angry with the British in 1812?
 - A. The British were trading with the French.
 - B. The British were trading with the Spanish.
 - C. The British were trading with Native Americans.

Page _____

- Which part of North America was still controlled by the British in 1812?
 - A. the United States
 - B. Mexico
 - C. Canada

Page _____

- Which country was already fighting a war with Great Britain in 1812?
 - France A.
 - Spain В.
 - C. Germany

Page _____

Trouble with the British

- 1. What did President Madison have to think long and hard about?
 - A. President Madison had to think long and hard about whether he wanted to still be president.
 - B. President Madison had to think long and hard about declaring war.
 - C. President Madison had to think long and hard about impressing British sailors in the U. S. Navy.

Page _____

- 2. The Americans had problems with ______.
 - A. people in Africa
 - B. soldiers in the army
 - C. both the French and the British

Page _____

- 3. How did Americans feel when they read stories about men taken by the British?
 - A. angry
 - B. sad
 - C. happy

Page _____

- 4. In 1812, most Americans were what?
 - A. Most Americans were sailors.
 - B. Most Americans were soldiers.
 - C. Most Americans were farmers.

Page _____

Dear Family Member,



We are continuing our work with alphabetizing to the second letter of the word. Please have your child read the words aloud to you. As always, continue to ask your child to read for at least 20 minutes every night.

after	barber	camera	difference
birthday	swirling	thirteen	chirping
burden	furnace	hamburger	turtle
marker	parcel	ramparts	safari
informer	organize	perform	

Tricky Word: war

Trouble with the British

In 1812, James Madison had a hard choice to make. Many Americans were angry with the **British**. Some of them were saying the United States should declare war on Great Britain. But others disagreed. They said the United States should not go to war.

Madison was president of the United States. He had to decide what to do. Should he ask the **U.S. Congress** to **declare war**? Or should he try to keep the peace?

At the time, Great Britain was already at war with France. The two countries had been fighting for years. Most of the countries in Europe were involved in the war. Some sided with the **British**. Others sided with the French.

The French were led by a man named Napoleon. He was a brave leader. He had beaten the **British** in a number of battles. Still, the **British** kept fighting.

The United States tried to stay out of this big war. At first, most Americans did not care to get involved. American **traders** wished to **trade** with both Great Britain and France. But this led to problems.

When United States ships **traded** with the **British**, the French got upset. They did not want Americans **trading** with their enemies. When United States ships **traded** with the French, the **British** got upset for the same reason.

Sometimes **British** ships would stop American ships to keep them from **trading** with the French. Sometimes French ships would stop American ships to keep them from **trading** with the **British**.

The Americans had problems with both the French and the **British**. As time went on, the problems with the **British** increased.

The **British** had a strong **army** and an even stronger **navy**. But serving in the **British Navy** was a hard job. Some people quit. Others ran away. This was a problem for the **British**. They needed all the men they could get. How else could they defeat the French?





The **British** spent a lot of time looking for men who had run off. From time to time they would stop American ships. **British** officers would come on deck to look for **British** men. They would grab men and force them to serve in the **British Navy**. This was called **impressment**.

The **British** said they only took **British** men who had run away. But they were not always careful. Sometimes they grabbed Americans. Stories about men taken by the **British** were printed in the papers. How do you think Americans felt when they read them? They felt angry. Some of them felt the United States needed to fight back. They said the United States needed to **declare war** on Great Britain.

Impressment was one problem. But there were others. Many in the United States were also upset with the **British** for **trading** with Native Americans.

In 1812, most Americans were farmers. At first, most farmers had homes near the East Coast. But then the country began to grow. People went west. They settled in places far from the coast. They set up farms. They planted crops. There was just one problem: there were already people living there!

The settlers were moving onto land where Native Americans hunted and made their homes. Native Americans did not like this. There were many fights between settlers and Native Americans.

The **British** controlled Canada. They sent **traders** south from Canada to **trade** with Native Americans. These **traders** sold all sorts of things to Native Americans.

The **British** said they had a right to **trade** with Native Americans. But lots of people in the United States did not see it that way. They said the **British** were helping Native Americans attack American settlers. They felt they needed to fight back.

You can see there were many reasons for Americans to be angry with the **British**. But there were also good reasons for not **declaring war**. A war causes death, wrecks towns, and costs a lot of money. Plus, Americans felt that the **British** would not be easy to defeat. President Madison and the men in **Congress** would have to think long and hard about **declaring war**.



Alphabetize Words

Read the words in the box aloud to a family member. When there are two words that start with the same letter, underline the second letter in each word. Then write the words in alphabetical order.

after barber camera difference birthday	swirling thirteen chirping burden furnace
1	1
2	2
3	3
4	4
5	5
hamburger turtle marker parcel ramparts	safari after informer organize perform
parcel ramparts	organize perform
parcel ramparts 1	organize perform 1
parcel ramparts 1 2	organize perform 1 2 3

Verbs and Adverbs

Read each sentence and put a wiggly line under the verb and a triangle around each adverb. Then, draw an arrow from the adverb to the verb it describes.

- 1. Jane swims fast.
- 2. Mom bakes well.
- 3. They battled bravely.
- 4. Dogs barked loudly.
- 5. He prints his letters neatly.
- 6. The cat landed gently.
- 7. He ran quickly.
- 8. She sat still.
- 9. We ate dinner silently.
- 10. Dan tiptoed lightly down the stairs.

In	each bo	x there a	re three ac	dverbs. Picl	k one and	l write a	sentence	using	it
----	---------	-----------	-------------	--------------	-----------	-----------	----------	-------	----

1.	quickly	slowly	loudly
			•
2.	well	badly	quietly
3.	rarely	never	always

Bubble the Sound

Read each word. Then, fill in the bubble for the sound the underlined letters stand for. Hint: Follow your ear, not your eye.

1. farmer	O /ar/ as in car	O /or/ as in for	O /er/ as in her
2. sn <u>or</u> ting	O /ar/ as in car	O /or/ as in for	O /er/ as in her
3. beggar	O /ar/ as in car	O /or/ as in for	O /er/ as in her
4. fav <u>or</u>	O /ar/ as in car	O /or/ as in for	O /er/ as in her
5. c <u>or</u> ner	O /ar/ as in car	O /or/ as in for	O /er/ as in her
6. eff <u>or</u> t	O /ar/ as in car	O /or/ as in for	O /er/ as in her
7. cust <u>ar</u> d	O /ar/ as in car	O /or/ as in for	O /er/ as in her
8. <u>ar</u> my	O /ar/ as in car	O /or/ as in for	O /er/ as in her
9. blizz <u>ar</u> d	O /ar/ as in car	O /or/ as in for	O /er/ as in her
10. alligat <u>or</u>	O /ar/ as in car	O /or/ as in for	O /er/ as in her



The War Hawks

At first, President Madison tried to keep America out of the war. He tried to make a deal with the British. He asked them to stop taking American sailors. He asked them to stop trading with Native Americans. But he did not ask **Congress** to declare war.

This made some people happy. There were many people in the United States who did not care to go to war. Most **merchants** and traders felt this way. They traded with Great Britain, as well as other countries. A war would mean less trade between countries. It would mean sunken ships and lost goods. A war would cost them money. For this reason, as well as some others, most **merchants opposed** the war.

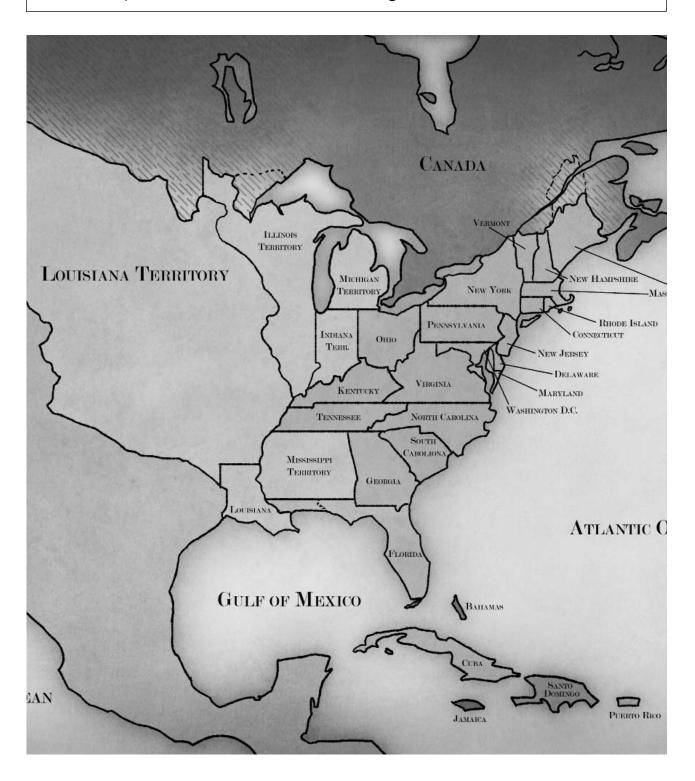
But others felt a war was needed. The states out west, like Ohio, Kentucky, and Tennessee, were closer to Native American land. The settlers in these states were scared of Native Americans. They were also angry with the British.

These people were called "War Hawks." They made loud, angry speeches. They complained about impressment. They complained that the British were selling guns to Native Americans. They felt the United States needed to declare war.

When some War Hawks found out that the British were selling guns to Native Americans, it made them angry.



These War Hawks gave President Madison an earful. They got up in **Congress** and made angry speeches. They said that the United States should stand up to Great Britain. They said that Madison should ask **Congress** to declare war.



Fill in the Blanks



Use the best word from the box to complete each sentence.

US	e the best we	ord from the bo	x to complete	e cacii sciitciice.	
	dollar	actor	color	history	doctor
	polar	calendar	lizard	wizard	mustard
1.	I would l dog.	like		_, not ketchup,	on my hot
2.	May I ha	ive a		_ to buy cand	y?
3.	Do I hav	e to get a shot	when I go to	o the	?
4.	I like the	;	re	d.	
5.	Are all _		bear	s white?	
6.	My teach	ner puts up a n	ew		each month.
7.	John is a	n	i	n the school pl	ay.
8.	The War	of 1812 is a		book	ζ.
9.	The		sat in t	he sun on a ro	ck.

10. A _____ can cast a spell.

The War Hawks

If a statement is correct, write "true" on the line. If a statement is not correct, write "false" on the line. Also write the page number.

Most American merchants and traders wanted to declare war 1. on Great Britain.

Page _____

Many Americans who lived in western states wanted to declare 2. war on Great Britain. _____ Page _____

Americans who were angry at the British and wanted a war 3. were called War Hawks. _____

Page _____

In 1812, a merchant was the president of the United States. 4.

Page _____

In 1812, the size of the United States was the same as it is 5. today. _____

Page _____

Congress	retend you are a War Hawk. Write a short speech ongress to go to war. Include your reasons why.				

Adverbs

Read each sentence and draw a wiggly line under each verb and a triangle around the adverb. Then, draw an arrow from the adverb pointing to the verb it modifies.

Example: I quickly made my bed.

- 1. I rode my bike slowly up the hill.
- 2. Mark walked painfully down the hall on his crutches.
- 3. The class quickly lined up for recess.
- 4. Dad carefully drove around the accident.
- 5. The little girl held her mother's hand tightly.
- 6. The nurse gently removed the bandage from my knee.
- 7. The liquid in the pan boiled rapidly on the stove.
- 8. My teacher patted me lightly on the back and said I did a good job.
- 9. Everyone was talking loudly.
- 10. Mom carried the platter of turkey carefully to the table.

- 11. She slept soundly at night.
- 12. The brown puppy sleeps soundly.
- 13. Speedy Jamie easily won the race.
- 14. The dog greedily lapped the food.

Fill in the Blanks



factory	orchard	similar	grammar	mirror
cellar	calendar	effort	blizzard	actor



- 1. I looked in the _____ while I brushed my hair.
- 2. We went to an apple ______ to pick apples from trees.
- 3. A synonym for a basement in a house is a ______.
- 4. Someday, I would like to be an _____ on a TV show.
- 5. My class visited a car ______ to see how cars are made.
- 6. Don't forget to mark the date on your ______.
- 7. I came in second place in the race, but I gave it my best
- 8. A ______ is a synonym for a bad snowstorm.
- 9. We both like the color green, so we have ______ taste.
- 10. We are studying the parts of speech in our _______lessons.

Spelling Assessment

1. ______ 11. _____

2. _____ 12. ____

3. ______ 13. _____

4. ______ 14. _____

5. ______ 15. _____

6. ______ 16. _____

7. ______ 17. _____

8. ______ 18. _____

9. _______ 19. _____

10. _____

Tricky Word:

* <		\
	1.	
	2.	
	3.	
	4.	

Subject and Predicate

Make the following incomplete sentences complete by adding a predicate to each subject. Then, draw one line under the subject and two lines under the predicate.

The dog
The jealous boy
The powerful queen
The angry crowd
My mother
You
Ι

Make the following incomplete sentences complete by adding a subject to each predicate. Then, draw one line under each subject and two lines under each predicate.

1.	took a long, hot shower.
2.	annoyed me.
3.	is a loyal pal.
4.	plowed the field.
5.	won the race.
6.	reminded me to get my jacket.
7.	drank the ice tea.
8.	will be in the play.

Parts of Speech

Find examples of the following parts of speech in "Trouble with the British" and write them on the lines.

1.	common noun:	
2.	proper noun naming a person:	
3.	proper noun naming a person:	
4.	common noun:	
5.	common noun naming a place:	
6.	common noun naming a thing:	
7.	adjective:	
8.	adjective and a noun:	
9.	verb:	
10.	verb <i>to be</i> :	
11.	adverb and a verb:	

© 2013 Core Knowledge Foundation

The War Starts

If a statement is true, write "true" on the line. If a statement is false, write "false" on the line. Also write the page number.

1. On June 18, 1812, the United States declared war on Great Britain.

Page _____

2. In 1812, the British were already at war with France, so they could only send some of their troops to fight the United States.

Page _____

3. At the start of the war, most people thought the United States would defeat the British easily.

Page _____

4. A monarchy is a nation that is ruled by a king or queen. _____

Page _____

- 5. In 1812, the United States was a monarchy. ______Page _____
- 6. In 1812, most of the nations of Europe were ruled by presidents who were elected and served for four years. ______

 Page _____

7.	In 1812, the United States had a large army and a very powerful navy.
	Page
8.	At the beginning of the war, the U.S. Army attacked the British in Canada and won all of its battles there Page
Nun	ber these events in the order that they happened.
	Today, the United States is a strong nation.
	The U.S. Navy beat the British in a number of naval battles.
	George Washington set up the first U.S. Navy.
	President Madison asked farmers to join the army.
	On June 18, 1812, the United States declared war on Great Britain.

Dear Family Member,



We are continuing to work on alphabetizing to the second letter this week. Please ask your child to read all of the words aloud to you. As always, continue to ask your child to read for at least 20 minutes every night.

revenge	large	judge	fudge
nudge	huge	nation	attention
direction	fraction	locomotion	stations
option	action	change	range
cottage	addition	caption	

Tricky Word: Europe

Tricky Spelling 'ch'

Read the words aloud with your class.

In most words, the letters 'ch' stand for the /ch/ sound:

ch in	ch op	ch eap	ch ore
ch est	lun ch	bran ch	ch ange

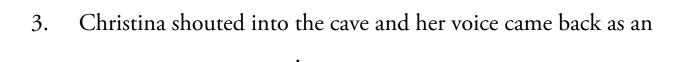
However, in some words, the letters 'ch' stand for the /k/ sound:

s ch ool	Ch ris	ch orus	stoma ch
an ch or	e ch o	monar ch	or ch id
ch emical	ch emistry	ch emist	ch aracter
me ch anic	or ch estra	ar ch itect	te ch nical

Fill in the Blanks

Use the best word from the box to complete each sentence.

			-	
	School	stoma ch	monar ch y	an ch or
	ch emist	ar ch itect	or ch estra	e ch o
1.	Chris is in ter	nth grade at Eas	t Side High	
		·		
2.	A person who	mixes chemica	ls is called a	



- 4. A person who draws plans for houses and buildings is called an ______.
- 5. Zachary plays the violin in the symphony
- 6. This food is awful! I think I may be sick to my
- 7. A country ruled by a king is called a ______.
- 8. The man tossed the ______ into the water.

The War Starts

Presidents have to make hard choices. James Madison had to decide whether to side with the War Hawks or with the merchants who hoped for peace. In the end, he sided with the War Hawks. Madison asked **Congress** to declare war. On June 18, 1812, the United States declared war on Great Britain.

The Americans were in for a hard fight. The British had a huge army. They also had the world's biggest navy. But the British were already at war with France. They could only send some of their troops to fight the United States. That was a good thing for the Americans. It meant that the United States would have a better chance of winning.

Even so, not a lot of people at the time could imagine that the United States could win. Today the United States is a strong nation. It has been around for many years. It has a strong army and navy. But that was not the case in 1812.

In 1812, the United States was not very old as a country. It had broken away from Great Britain only about 30 years before.

The United States had a different kind of government, too. At the time, most of the nations of Europe were **monarchies**. That means they were ruled by kings or queens. A king or queen would rule until he or she died. Then, in most cases, the oldest son would take over. The United States was not a **monarchy**. It did not have a king or queen. Instead, it had a president. The president was chosen by voters. He did not get to serve until he died. He served for four years. Then the voters got a chance to pick their president. If they voted for a different president, the old one had to step down.





In 1812, most people in the world felt that the American government had a very strange way of doing things. They were not sure that the system would last and that the United States would be able to survive.

In 1812, the United States did not have a strong army. In fact, the U.S. Army was tiny. It had about 4,000 soldiers.


The navy was tiny, too. George Washington, the first president, had set it up. He didn't think the United States needed a big navy, but just a small number of ships to protect merchants from pirates.

President Madison found a way to make the army bigger. He got farmers to join. Many Americans were farmers. They used guns to hunt and to defend their homes. Madison called on these farmers. He asked them to grab their guns and join the army. Farmers were paid money and given land for joining.

The United States soldiers were not well trained. Still, Madison was sure they could win if they attacked the British in Canada. He sent the army north to Canada.

The attack on Canada did not go well. The army lost a string of battles. The United States lost **forts** along the border. The army was simply not ready for war.

No one expected much from the tiny U.S. Navy. But things went better on the seas than they did on land. The United States battled bravely. They beat the British in a number of naval battles.



Alphabetize Words



Read the words in the box aloud to a family member. When there are two words that start with the same letter, underline the second letter in each word. Then, write the words in alphabetical order.

change action cottage addition caption	fudge fraction range revenge attention
1	1
2	2
3	3
4	4
5	5
large judge huge nation locomotion	nudge direction stations option Europe
1	1
2	2
3	3
4	4
5	5

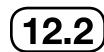
Run-On Sentences

Change each run-on sentence into two sentences, adding correct capitalization and punctuation.

T	he flower is pink it has six petals.
— Т	The boy is eating an oyster the oyster is big.
Jo	oyce enjoys eating fish Roy enjoys eating steak.
— Т	'he town is far away it is forty miles from here.
_	cow is an animal an owl is an animal, too.

Correct each run-on sentence by combining and rewriting it into one sentence.

7	The crowd is loud the crowd is angry.
]	The clown rode the bike it was red.
I	think cookies taste good I think cupcakes taste good.
_	



Run-On Sentences



Rewrite each run-on sentence as two separate sentences, adding the correct punctuation and capitalization.

(a	mple: Do not push it do not pull it.
	Do not push it.
	Do not pull it.
	Andrew broke the computer the computer will not start.
	The suitcase is full there is no room for your gown.
	We went to lunch on Tuesday we'll go again on Friday.

5.	The group wanted pasta I wanted fish.
Corr	ect each run-on sentence by combining and rewriting it into one ence.
Exan	nple: The stew is hot the stew is spicy.
	The stew is hot and spicy.
1.	Julia found a clue it was the last clue.
2.	There is a nest in the bush it is a cuckoo's nest.
3.	The dog is brown he is big.

Tricky Spelling 'i'

Write the word in each sentence that has the tricky spelling 'i' sounded /i/ under *it*, the word that has the tricky spelling 'i' sounded /ie/ under *driver*, or the word that has the tricky spelling 'i' sounded /ee/ under *ski*.

	\rightarrow	/i/	it	fish	his
1	\rightarrow	/ie/	driver	find	writer
_	\rightarrow	/ee/	ski	taxi	easier

		/i/ as in <i>it</i>	/ie/ as in driver	/ee/ as in ski
1.	My mom plays the p <u>i</u> ano.			piano
2.	I like pepperon <u>i</u> p <u>i</u> zza.			
3.	Instead of being mean, be kind.			
4.	Curious means to want to know.			
5.	Rub some sunblock on your skin.			
6.	My dad was fur <u>i</u> ous when the glass broke.			
7.	I do not like beans in chil <u>i</u> .			

		/i/ as in <i>it</i>	/ie/ as in driver	/ee/ as in ski
8.	The huge waves tossed the ship.			
9.	At the zoo, we saw a tiger.			
10.	Do you like spaghett <u>i</u> noodles?			
11.	The lettuce is cr <u>i</u> sp.			
12.	They play that song on the radio.			

A Famous Ship

- 1. What is the USS *Constitution*?
 - A. The USS Constitution is a ship used in the War of 1812.
 - B. The USS *Constitution* is a document that lays out the laws of the United States.
 - C. The USS *Constitution* is a famous building.

Page _____

- 2. What is the Constitution?
 - A. The Constitution is a ship used in the War of 1812.
 - B. The Constitution is a document that lays out the laws of the United States.
 - C. The Constitution is a famous building.

Page ____

- 3. What nickname was the USS Constitution given?
 - A. "Old Glory"
 - B. "Old Ironsides"
 - C. "Old Hickory"

Page ____

- Which sentence best describes the later history of the 4. USS Constitution?
 - The USS Constitution fought six more battles and won A. three of them.
 - The USS Constitution fought ten more battles but was В. beaten in the tenth.
 - The USS Constitution fought more than twenty battles and was never defeated.

Page

- If you wanted to see the USS Constitution today, where would 5. you need to go?
 - Α. Boston
 - New York В.
 - Washington, D.C.

Page ____

Fill in the Blanks

Use the best word from the box to complete each sentence.

	iş	igloo media		item	item impossible		chili
	me	edium	violin	piano	curious	spaghetti	India
	1.	Mom n	nade		beans a	nd rice for s	upper.
	2.	The stri	ings on a _		are	hard to hole	d down.
	3.	I need t	to practice	before my		less	son.
4	4.	· ·	•		ry to learn abo		
	5.	I like _		aı	nd meatballs	best of all.	
(6.	An		is a	kind of hom	e made of ic	æ.
,	7.	I neede	d my coat,	as it was a		spr	ing day.
	8.	It is		to	travel in time	ē.	
	9.	We hav	e one		too ma	any for the q	_l uick

checkout line at the grocery store.

10.	I need a	size shirt, not a small size.
11.		is the name of a country.
12.	The news _ results.	reported on the recent election

A Famous Ship

The ship on the right is the USS *Constitution*. It was one of the ships that battled in the War of 1812. The letters *USS* stand for "United States Ship."

The USS *Constitution* was named for a very important **document**, the Constitution of the United States. The Constitution lays out the laws of the land. It states what people serving in each **branch** of the U.S. government can do. It says what the president, the **Congress**, and the **Supreme Court** can do—and also what they cannot do.

James Madison had helped write the Constitution. He had also played a key role in getting states to accept it. The people of the United States were proud of the Constitution. So they named one of their fighting ships the USS *Constitution*.

During the War of 1812, the USS *Constitution* had a **string** of battles on the high seas.

In one battle, the USS *Constitution* attacked a British ship. It was a hard fight. The sailors on both sides fired cannons. The guns blazed and smoked. The two ships drifted closer. Once they even bumped into each other.

Cannonballs from the USS *Constitution* smashed into the side of the British ship. They made big holes in it. They ripped off a sail. They knocked down the ship's **masts**.

The British ship fired back. But its cannonballs did less damage to the U.S. ship. In fact, some of them bounced off the thick walls of the American ship!






When the American sailors saw this, they cheered.

"Hooray!" one of them shouted. "Her sides are made of iron!" In fact, however, the sides of the ship were not made of iron but of very thick **planks** of wood. The wooden sides of the USS *Constitution* were much thicker than most ships.

The USS *Constitution* won the battle. The British ship was so smashed up that it could not be fixed. The British had to sink it.

When people were told about the battle, they became excited. They yelled and shouted. They waved flags and had parties. They treated the sailors on the USS *Constitution* as heroes. They also gave the ship a nickname. They called it "Old Ironsides" because its wooden sides seemed as strong as iron.

Old Ironsides kept on fighting. It battled more than twenty times and never lost a battle!



Mixed Practice

TAKE

Dear Family Member,

Please have your child:

- 1. Read aloud all of the words in the box.
- 2. Read aloud all of the sentences.
- 3. Then, ask your child to fill in the missing word in each sentence.

Remind your child to read the sentences again to make sure the words he/she has written make sense.

pizza	taxi	phone	polar	dollar	color
alphabet	head	bread	author	thread	school

- 1. I go to ______ every day.
- 2. Can you sing the _____ song?
- 3. We must take a ______ to the airport.
- 4. I need a needle and ______ to fix your pants.
- 5. Mom lost her cell ______.
- 6. I need a hat for my ______.
- 7. The ______ writes books.

p	oizza	taxi	phone	polar	dollar	color
alp	habet	head	bread	author	thread	school
8.	I like pe	pperoni _			best o	of all.
9.	Could I candy?	have a			to purcha	se some
10.	I like to spaghett				and but	ter with
11.	The Pole.			bo	ear lives at tl	ne North
12.	What				are your eye	s?

Spelling Assessment

1. _____ 11. ____

2. ______ 12. _____

3. ______ 13. _____

4. ______ 14. _____

5. ______ 15. _____

6. ______ 16. _____

7. ______ 17. _____

8. ______ 18. _____

9. _______ 19. _____

10. _____

Tricky Word:

	,
_	

the troops.

The Attack on Washington, D.C.

The sentences below are in the wrong order. Use the numbers 1–5 to put them in the right order.

Dolley Madison ran out the door of the President's House to safety.
President Madison ordered some soldiers to stay at the President's House to protect Mrs. Madison.
Dolley Madison ordered slaves and servants to cut the painting of George Washington out of its frame.
The U.S. Army was defeated by the British outside of Washington, D.C.
 President Madison jumped on his horse and rode off to support

If you had been alive during the attack on Washington, D.C., how would you have helped Dolley Madison? Use information from the chapter in
your answer.

Run-On Sentences

Correct the run-on sentences. You may either rewrite the run-on sentence as two separate sentences with correct punctuation, or you may combine the ideas of the run-on sentence to create one sentence.

Tak	e the trash to the trash can bring the paper to the trash can
——The	e soup was hot the soup was tasty.
—— Mat	tt likes sausage Matt likes eggs.
We	can go to the park we can go to the store.
 I lik	te to eat ice cream I like to eat cookies.

Our day is full of homework our day is full of chores.
Jesse is a fast runner Jesse runs in races.
The cat is fluffy the cat is pretty.
Jamie likes to bake Jamie likes to cook.
The book was long the book was scary.

Dear Family Member,



This week all of the spelling words have something to do with *The War of 1812* Reader that we are working our way through in this unit. As you ask your child to read these words, please also ask them what he or she can tell you about each word.

Madison	president	Congress	British
Washington	impressment	cannon	death
Dolley	merchants	paved	hawks
monarchy	navy	battle	march
support	troops	painting	

Tricky Word: Ironsides

The Attack on Washington, D.C.



In August of 1814, President Madison was upset. Two years had passed. The war was still going on. The U.S. Army had won some battles, and it had lost some battles.

The British had landed an army near Washington, D.C. British soldiers were marching. Madison hoped the U.S. Army would be able to stop them.

At the time, Washington, D.C., was a young town. Some buildings had just been finished, such as the **Capitol**. Others were not finished yet. Still, it was an important place. It was where the **U.S. Congress** met to make laws. It was where the Supreme Court met. It was the home to President Madison and his wife, Dolley.

The President's House was a special house that had been constructed for the president. (Today it is called the White House.) It was only about ten years old at the time. The President's House was home to the Madisons.

President Madison was aware that there was going to be a big battle outside the city. He planned to go **support the troops**. He ordered some soldiers to protect Mrs. Madison and the President's House. Then he jumped on his horse and rode off.

The battle outside the city did not go well. The U.S. Army was beaten.



People quickly found out about the **defeat**. The army had lost! The British were coming! People in the city **panicked**. They grabbed their things and ran away. The roads were jammed with people and carts.

President Madison could not get back to the President's House. His wife, Dolley, was left there with servants and soldiers.

The soldiers ran away.

Mrs. Madison could not stay in the President's House. The British would be there soon. She had to **flee**.

Mrs. Madison hoped to take as much with her as she could. But which things should she take? There were many fine things in the President's House. She loved a lamp that hung in one room. But there was no way she could take that. It was too heavy. She had a big closet of fancy dresses. She loved them, too. But there were more important things for her to carry away.

In the end, Mrs. Madison left most of her own things behind. Instead, she carried away things that were important to the American people. She grabbed papers and letters. She stuffed as many of them as she could into a **trunk**.

Mrs. Madison was ready to leave. Then she remembered one last thing. It was a painting of George Washington. There was no time to gently take it from its frame. She ordered the slaves and servants to cut out the painting.

"It is done!" said Dolley Madison. Then she ran out the door to safety.





Read the words in the box aloud to a family member. When there are two words that start with the same letter, underline the second letter in each word. Then, write all the words in alphabetical order.



support Congress cannon Madison battle	monarchy merchants hawks president march
1	1
2	2
3	3
4	4
5	5
troops Ironsides impressment Washington navy	British Dolley death paved painting
	•
Washington navy	paved painting
Washington navy 1	paved painting 1
Washington navy 1 2	paved painting 1 2

Parts of Speech

Find examples of the following parts of speech in "The Burning of Washington, D.C." and write them on the lines.

1.	common noun:	
2.	proper noun naming a person:	
3.	proper noun naming a person:	
4.	common noun:	
5.	common noun naming a place:	
6.	common noun naming a thing:	
7.	adjective:	
8.	adjective and a noun:	
9.	verb:	
10.	verb to be:	
11.	adverb and a verb:	
12.	adverb:	

Use some of the words from the list on the front of the worksheet to make up your own sentences about the War of 1812 or the burning of Washington, D.C.

Same or Different?

Write "same" if the underlined letters stand for the same sound. Write "different" if the letters stand for different sounds.

1.	stamp <u>e</u> d <u>e</u>	rev <u>ea</u> l	
2.	incr <u>ea</u> se	inst <u>ea</u> d	
3.	<u>ch</u> aracter	<u>ch</u> urch	
4.	act <u>or</u>	b <u>ur</u> p	
5.	Jose <u>ph</u>	<u>F</u> rank	
6.	coll <u>ar</u>	h <u>ar</u> bor	
7.	<u>jea</u> lous	m <u>ea</u> dow	
8.	slippery	r <u>ea</u> son	
9.	squ <u>ir</u> rel	doll <u>ar</u>	
10.	<u>ch</u> imney	stoma <u>ch</u>	
11.	stu <u>f</u> fy	trium <u>ph</u>	
12.	st <u>ea</u> dy	l <u>ea</u> ther	
13.	kinderg <u>ar</u> ten	pol <u>ar</u>	
14.	arm <u>or</u>	popc <u>or</u> n	
15.	br <u>ea</u> d	h <u>ea</u> lth	
16.	hi <u>cc</u> up	e <u>ch</u> o	
17.	as <u>p</u> irin	al <u>ph</u> abet	
18.	rep <u>ea</u> t	h <u>ea</u> ven	

Verbs and Adverbs

Read each sentence and put a wiggly line under the verb and a triangle around each adverb. Then, draw an arrow from the adverb, pointing to the verb it modifies.

- 1. Mark runs quickly.
- 2. Trish sang sweetly.
- 3. The team played nicely in the last game.
- 4. The rain fell gently.
- 5. The thunder cracked loudly.
- 6. We ate our dinner hurriedly.
- 7. She colors neatly.
- 8. Kim smoothly skated around the rink.
- 9. The puppy snores loudly.
- 10. The car slowly turned at the corner.

The Burning of Washington, D.C.

The British Army marched into Washington, D.C. The British soldiers were angry because the U.S. Army had burned York, the capital city of Canada. They planned to get back at the Americans by burning the U.S. Capitol Building.

The British soldiers went to the Capitol Building. This was where the **U.S. Congress** met. They set it on fire. Then they marched down the hill to the President's House.

The British arrived just after Dolley Madison left. They broke down the doors and **charged** inside.

The President's House was empty. In the dining room, the table had been set for dinner.

The British general sat down with some of his men. They ate dinner. They drank some wine, too. As a joke, they **toasted** President Madison. They lifted up their wine glasses and thanked him for the wine.

After dinner, the British soldiers started smashing things. They smashed the dishes. They smashed the table. They smashed the chairs.

The soldiers ran up and down in the President's House looking for things to steal. They took the spoons and forks. They took the buckles from Mrs. Madison's shoes. They even took the love letters her husband had sent her! The house was **ransacked**.

Then the British general ordered his men to set the house on fire. The soldiers lit their **torches**. Then they went from room to room. They lit the **drapes**






on fire. They burned the beds. They burned the desks and chairs. They even burned Mrs. Madison's dresses.

Then the British marched away. They did not care to take over the city. They just planned to burn it. Burning the city would be a **heavy blow**. The British hoped the Americans might feel like there was no longer hope and stop fighting.

Later that day a storm rolled in. The rain stopped most of the fires. But it was too late. Many of the buildings were already lost.

Later in the week, the Madisons came home. The President's House was still standing. But it was a mess. The walls were black with **soot**. The windows were broken. All of their things had been stolen or burned. They felt they would never call the President's House home again.



Run-On Sentences



Correct the run-on sentences. You may either rewrite the run-on sentence as two separate sentences with the correct punctuation and capitalization, or you may combine the ideas of the run-on sentence to create one sentence.

The teacher smiled the students smiled	
The crows flew away the doves flew away	
Her attitude improved her performance improved	

5.	The kids enjoyed it the adults enjoyed it

The Burning of Washington, D.C.

- 1. What city did the U.S. Army burn?
 - A. York, New York
 - B. York, Canada
 - C. Washington, D.C.

Page _____

- 2. What city did the British Army burn?
 - A. York, New York
 - B. York, Canada
 - C. Washington, D.C.

Page ____

- 3. What did the British soldiers do while they were in the President's House?
 - A. The soldiers set the Capitol on fire.
 - B. The soldiers ate the food.
 - C. The soldiers took the painting of George Washington.Page _____
- 4. What are some things that the British soldiers stole from the President's House?
 - A. spoons and forks
 - B. the picture of George Washington
 - C. the Capitol door

Page ____

Building Sentences

Rewrite the following sentence four times, adding a bit more information each time:

The snake slithered.

W]	hat did the snake look like?
\V /1	hara yyaa tha analya gaing)
W	here was the snake going?
Но	ow did the snake slither?

The Attack on Baltimore

Washington, D.C., took ten years to construct. It took less than one day to destroy it.

Next the British planned to attack Baltimore. Baltimore was a big city north of Washington, D.C. At the time, it was the third largest city in the United States. It was also a key **port**.

Baltimore was protected from naval attack by a large fort. It was called Fort McHenry.

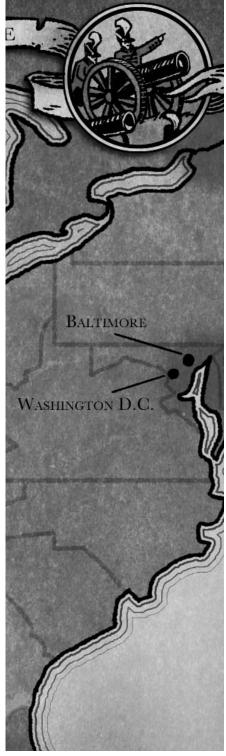
The British focused on Fort McHenry. They hoped that if they could take the fort, they could take the city. They planned to attack the fort by land and also by sea.

The people of the city were aware an attack was coming. They got ready. They **piled up** supplies. They set up walls. They even sank ships in the **harbor** to keep the British ships from getting too close to the city. All of the people in the city **pitched in**. Even the children helped.

A year earlier, the soldiers in Fort McHenry felt like they needed a flag they could fly over the fort. They asked a local woman named Mary Pickersgill to make a flag. "Make it big," they told her. "Make it so big that the British will be able to see it from miles away!"

The U.S. flag is covered with stars and stripes. Today, the United States flag has fifty stars and thirteen stripes. Each star stands for one of the fifty states of the United States. Each stripe stands for one of the thirteen original colonies. Sometimes America's flag is referred to as "the stars and stripes."





The flag that Mary Pickersgill made for Fort McHenry was different. It had fifteen stars and fifteen stripes.

The Fort McHenry flag was different in another way, too. It was huge! Each star was two feet across. Each stripe was two feet tall and forty-two feet long.

Mrs. Pickersgill could not do all the **stitching** herself. The flag was too big. She needed help. She got her daughter to help her. But she still needed more help. She had her servants help with the **stitching**. Still she needed more help. She sent for two of her **nieces**. That did the trick. She and her five helpers **stitched** day and night until the flag was finished.

When it was done, the flag was as large as a house. It was hung on a giant pole over the fort. You could see it from miles away.

The British arrived later in the week. They sent troops to attack the city. But this time the U.S. soldiers were ready. They stopped the British Army. The British **commander** was killed during the attack.

The British went back to their ships. They decided to attack Fort McHenry with their navy instead.



Spelling Assessment

1. ______ 11. _____

2. ______ 12. _____

3. ______ 13. _____

4. ______ 14. _____

5. ______ 15. _____

6. _____ 16. ____

7. ______ 17. _____

8. ______ 18. _____

9. ______ 19. _____

10.

Tricky Word:

3					
	1.				
	2.	 		 	
	3.				
	<i>.</i>				
	4.				

The Attack on Baltimore

- 1. What was Fort McHenry?
 - A. Fort McHenry was a large fort that protected York.
 - B. Fort McHenry was a large fort that protected Baltimore.
 - C. Fort McHenry was a large fort that protected Washington, D.C.

Page _____

- 2. Why did the Americans sink their ships in Baltimore harbor?
 - A. They sunk their ships to keep the British ships from getting too close.
 - B. They sunk their ships to keep the British Navy from stealing them.
 - C. They sunk their ships to make the British Navy think that they were giving up.

Page _____

- 3. What did the soldiers in Fort McHenry ask Mary Pickersgill to make?
 - A. They asked her to make a pie.
 - B. They asked her to make a flag.
 - C. They asked her to make a ship.

Page _____

What land?	happened when the British Army attacked Baltimore by
A.	The U.S. Army stopped them.
В.	The American commander was killed.
C.	The British defeated the U. S. Army and entered Baltimore.
Page	e
Why	are there fifty stars on the U.S. flag today?
Page	<u> </u>
What	do the thirteen stripes on the U.S. flag stand for?

Francis Scott Key and the National Anthem

If a statement is true, write "true" on the line. If a statement is false, write "false" on the line. Write the page number where you found the answer.

1. British ships opened fire on Fort McHenry on June 13, 1913.

_____ Page _____

2. The soldiers in Fort McHenry fired back at the British ships and sank ten of them. _____

Page ____

3. The guns in Fort McHenry were so old that they could not hit the British ships. _____

Page ____

4. In the end, the troops in Fort McHenry had to give up and take down the U.S. flag. _____

Page ____

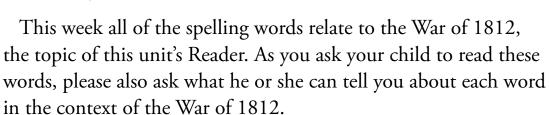
5. Francis Scott Key was an American soldier.

Page ____

Page				
Make a drawing of the attack on Fort McHenry.				



Dear Family Member,





ransacked	White House	harbor	flag	stripes
ship	commander	rockets	McHenry	brave
poem	anthem	dawn	giant	port
construct	burned	stitching	fifteen	

Tricky Word: bomb

Find the Secret Message!

Find the hidden message by completing each sentence with a word from the box. Then match the numbers to the letters to reveal a secret message just for you!

alphabet	phone	head	bread	polar
dollar	harbor	color	ski	piano
anchor	school	animal	April	fossil
pencil	about	camel	China	nation

- 1. I dug up a very old _____ __ ___ that had a leaf imprint on it.
- 3. May I use your cell _____ to make a call?
- 4. The _____ of the United States is located on the continent of North America.
- 5. A person might ride a _____ _ _ _ _ in the desert to get from one place to another.
- 6. Do you have a favorite ____ _ ___ that you would like as a pet?

alphabet	phone	head	bread	polar
dollar	harbor	color	ski	piano
anchor	school	animal	April	fossil
pencil	about	camel	China	nation

- 7. I need to take some medicine for my

 _____ ache.
- 8. May I have a ____ ___ to buy a toy?
- 9. Are you learning to play the ____ by taking lessons?
- 10. I would like to learn ____ _ __ animals that live at the North Pole.
- 11. I will write a report for my class at

 _____ about the animals at the
 North Pole.
- 12. I will use my paper and _____ for notes.
- 14. Did you know that a ____ _ bear is all white?

alphabet	phone	head	bread	polar
dollar	harbor	color	ski	piano
anchor	school	animal	April	fossil
pencil	about	camel	China	nation

- 15. I think the ____ _ __ of the animals' fur at the North Pole helps them survive.
- 16. A ship drops its ____ _ _ _ when it wants to stay in one place.
- 18. Often ships would leave in the month of

 _____ and not arrive until June.
- Y ____ 3 4 5
- **G** _____ 7 ___ 8 ___ 9 ___ 10
- _____ V ____ G ___ G

Francis Scott Key and the National Anthem

On September 13, 1814, British ships **opened fire** on Fort McHenry. They fired **rockets** and **mortars**.

The soldiers in the fort would have fired back, but there was not much point. The guns in the fort were old. They could not hit the British ships.

The British ships kept firing for a long time. They fired all day. They fired on into the night.

An American named Francis Scott Key watched the British attack. He was on a boat in the harbor. Key was not a soldier. He did not fight in the battle. But he was able to see it. He could see the British ships blasting away. He could see Fort McHenry.

Key kept his eye on the American flag. As long as the flag was still flying at the fort, America was still in the battle. It meant that the troops in Fort McHenry had not given up. If the flag went down, that would mean America was no longer fighting. That would mean that the troops in the fort had given up.

Key watched all day. He was still watching when the sun set. He was proud that the flag was still flying.

At night it was harder for Key to see. But there were flashes of light. Sometimes a **rocket** would go **streaking** through the darkness. Sometimes a bomb would explode and light up the sky. The flashes of light allowed Key to see the flag.

The firing went on until just before dawn. Then it stopped. The sun had not come up yet. It was still dark. There were no **rockets** blasting. There were no bombs bursting in the air. Key could not see much. The silence was puzzling. What did it mean? Was the battle over? Had the soldiers in the fort given up? Key could not tell.

Key waited nervously. At last the sun rose. Key looked at the fort. And what did he see? The soldiers had raised the huge flag that Mrs. Pickersgill had made. It was





not the U.S. soldiers who had given up. It was the British sailors! They had stopped firing on the fort.

Key felt a surge of joy. He felt pride, too. The brave men in the fort had not given up!

Key felt **inspired**. He hoped to share with others what he had seen. He needed to tell what it was like to wait and wait—and then see the flag still flying in the morning. Key reached into his pocket. He found an old letter. On the back, he wrote a poem. Here is the first part of his poem:

O say can you see by the dawn's early light

What so proudly we **hailed** at the twilight's last gleaming?

Whose broad stripes and bright stars through the perilous fight,

O'er the ramparts we watched were so gallantly streaming?

And the rocket's red glare, the bombs bursting in air,

Gave **proof** through the night that our flag was still there.

O say does that Star-Spangled Banner yet wave

O'er the land of the free and the home of the brave?

Key did not know then that, one day, his poem would become our national anthem.



Alphabetize Words



Read the words in the box aloud to a family member. When there are two words that start with the same letter, underline the second letter in each word. Then, write the words in alphabetical order.

poem harbor flag stripe ship	bomb commander giant McHenry brave
1	1
2	2
3	3
4	4
5	5
ransacked anthem dawn rockets White House	construct burned fifteen ports stitching
	_
White House	stitching
White House 1	stitching 1
White House 1 2	stitching 1 2

Topic Sentences

Draw a box around the topic sentence of each paragraph.

Cookies are the best treat. They are very sweet and very tasty. Also, there are lots of different yummy flavors of cookies. If you get tired of one kind of cookie, you can always try another kind. I can't think of one thing that's bad about cookies.

Joyce is not good at singing. When she sings, she can never seem to hit the right notes. If she is supposed to sing high, Joyce sings low. If she is supposed to sing low, Joyce sings high. Even Joyce's dog runs away when she sings!

Hugo is good at drawing. In fact, he once won a drawing contest. Hugo drew a car for the contest, but he can draw all sorts of things. If you ask Hugo to draw an animal or a person or a plant, his drawing will look just like the real thing. He is the best artist I know.

Building Sentences

Rewrite the following sentence six times, adding a little more detail each time:

Jack picked it up.

	What did Jack pick up?
-	
-	
_	
	Why did Jack pick it up?
_	
	What did Jack do with the thing that he picked up?
_	
_	

When dic	Jack pick it	up?		
How did .	Jack pick it u	.p?		
What did	Jack do after	· he picked	l it up?	

Find the Secret Message!

Find the hidden message by completing each sentence with a word from the box. Then match the numbers to the letters to reveal a secret message just for you!

spaghetti	cafeteria	broccoli	salami	kiwi
lollipop	chili	Italian	zucchini	pizza

1. We had lunch in the

2. There were many kinds of food, but I like

_____ best of all.

3. I could not decide between

- 4. Then I saw the _____ ___ ___ ___ and cheese sub.
- 5. Maybe I should have the fruit and veggie plate with

______, and

spaghetti	cafeteria	broccoli	salami	kiwi
lollipop	chili	Italian	zucchini	pizza

6. It was all too much to choose. So I just had a bowl of ____ and crackers.

7. Then I had a grape _____ for dessert.

1 2 4 9 11 10

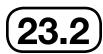
3 6 6 7 8 5

Andrew Jackson

Answer each question with a complete sentence.

V	Why was New Orleans an important city in 1814?
_	
Ŋ	Who led the U.S. Army that was sent to defend New Orlea
V	Why did Andrew Jackson dislike the British?
_	

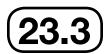
Who did	Andrew Jackson	ask to join his army?	
Who did	. Andrew Jackson	ask to join his army?	



Alphabetize Words

Place the words from the box in alphabetical order on the lines below.

	music	cat	matches	copper	meatball
	cute	city	motion	mighty	cell
1.					
1.					
2.					
3.					
υ.					
4.					
5.					
6.					
7.					
O					
8.					
9.					
10					
ΤÛ	•				



Create a Paragraph

I like spring	

Andrew Jackson

After the Battle of Baltimore, both sides began to get tired of the war. They called a meeting. Men from both sides sat down to try to form a **peace treaty**. But in the meantime, the war went on.

The British sent troops to attack the city of New Orleans, on the Gulf of Mexico.

You can see why New Orleans is an important place if you look at the map on the next page. The city is located at the **mouth** of the Mississippi River, right where the river drains into the Gulf of Mexico. From New Orleans you can travel north along the Mississippi River. You can also turn off onto other rivers that feed into the Mississippi, like the Ohio River. These rivers are like highways that lead right into the middle of North America.

In 1814, New Orleans was already an important, big port. Lots of ships landed there. Farmers could ship their goods down the river and sell them in New Orleans. Traders could unload goods in New Orleans and ship them up the river. New Orleans was an important city, not only for the people who had homes there, but also for the farmers up the river in places like Ohio and Kentucky.

If the British took New Orleans, they could control trade along the Mississippi. Farmers in Ohio and Kentucky would be cut off. The Americans could not let this happen. They sent an army to defend the city. The army was led by a man named Andrew Jackson.

Andrew Jackson was from Tennessee. He had joined the U.S. Army during the American Revolution. At the time he was just a boy. He was too young to fight. He carried notes from place to place.

During the Revolution, Jackson and his brother were taken prisoner by the British. It was a difficult time for them. They were treated badly. They almost starved to death. Jackson's brother got sick and died.





While he was a prisoner, Jackson had a run-in with a British officer. The man ordered Jackson to clean his boots. Jackson was proud and stubborn. He refused. The man shouted at Jackson. Still Jackson refused. The man struck Jackson with his weapon. Jackson was left with a scar on his face.

As a result of this, Andrew Jackson had no love for the British. He was happy to fight them again as an army **general** when the War of 1812 broke out.

Jackson had not been trained as a soldier. But he was bold and strong. His mother had died when he was young. He had gotten by on his own as an **orphan**. He had made his own way in life.

During the first part of the War of 1812, Jackson battled against Native Americans in the west. Many Native Americans had sided with the British.

Jackson's men called him "Old **Hickory**" because he was as strong as a knotty old piece of **hickory** wood. In 1814, "Old **Hickory**" was given an important job. He was told to raise an army to protect New Orleans. Jackson rushed to the city. He picked up new troops along the way. Many of the men who joined him were farmers. But there were also free African Americans, Native Americans, and even pirates. When Jackson arrived, he ordered his ragtag army to set up walls and get ready for an attack. Then they waited.



Review 'tion' and 'le'



Use the clues to find the words from the box and solve the puzzle. Hint: You will not use all of the words in the word box.

lotion	puzzle	wiggle	eagle	travel
single	station	nickel	vacation	apple

Across

- Cream for your dry hands 1.
- Time off, often in summer 6.
- A bird 7.
- This is a crossword _____. 9.

Down

- Fire _____ 2.
- 4. Five cents
- Only one 5.
- Move around 8.

Name _____



				2.				
			1.					
		4.			5.			
6.								
	1						8.	
					7.			
				9.				
					1	1		•

Practice Grammar

Part I. Correct the capitalization and add punctuation for each sentence.

Rewrite the sentence.

	d nancy went on a trip to the city of washington (rry blossoms (4)
ur clas	s has a pet hamster named homer (3)
the h	ummingbird the smallest bird in the world (2)

Part II. Change the following singular words to plurals.

fox	
dog	
cat	
bird	
horse	

Part III. Circle the correct tense of the verb in each sentence.

1. Our class will go on a trip tomorrow.	present	past	future
2. We are reading our books.	present	past	future
3. We wrote a story about Mr. Mowse.	present	past	future
4. We will eat lunch at noon.	present	past	future
5. Our bus was late this morning.	present	past	future



Part IV. Circle "complete" if the item is a complete sentence or "incomplete" if it is not a sentence. Remember that a complete sentence has both a subject and a predicate.

1.	Ice cream cone.	complete	incomplete			
2.	I like vanilla best.	complete	incomplete			
3.	It is cold.	complete	incomplete			
4.	My lips are frozen.	complete	incomplete			
5.	Vanilla ice cream cones.	complete	incomplete			
	Part V. Combine the ideas of the run-on sentences in each item to write a single sentence with correct capitalization and punctuation. 1. the cat is fuzzy the cat is soft the cat is gentle					
2.	broccoli is green zucchini are gree	en kiwis are gree	n			

Spelling Assessment

1. ______ 11. _____

2. ______ 12. _____

3. ______ 13. _____

4. ______ 14. _____

5. ______ 15. _____

6. ______ 16. _____

7. _______ 17. _____

8. ______ 18. _____

9. ______ 19. _____

10. _____

Tricky Word:

*					- - >
					_
					_
	1.				
	2.				_
	3.		 		
	4				

The End of the War

- 1. Who won the Battle of New Orleans?
 - A. The British won.
 - B. The French won.
 - C. The Americans won.

Page _____


- 2. A peace treaty was signed on December 24, 1814. Why did the British and the Americans keep fighting?
 - A. They did not know about the treaty.
 - B. They did not want the war to end.
 - C. A new war had started.

Page _____

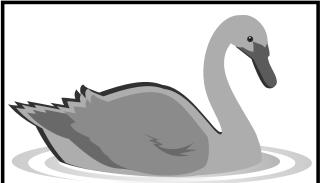
- 3. Who won the War of 1812?
 - A. The British won the War of 1812.
 - B. The Americans won the War of 1812.
 - C. There was not really a clear winner.


Page _____


4.	Which person that you read about appears on the twenty dollar bill?
	A. Henry Clay
	B. Andrew Jackson
	C. James Madison Page
5.	Is there anything else about the War of 1812 that you would like to learn? Write any questions that you still have or things you are wondering about.



Watkins Llama XWanda Swan









Fill in the Blanks

Use the best word from the box to complete each sentence.

	watercolors	Wanda	Watkins	waffle
	wands	wash	water	wander
1.			Llama likes green	pajamas.
2.			Swan floats on wa	ter.
3.	I need some m	nore shamp	000 to	my
4.	I like jam on r	my	f	or breakfast.
5.			to pretend to use to make magic.	heir
6.	I need some _		to add	d to the cake mix.
7.	In art class, we	e get to pai	nt with	
8.		yard, so th	my baby brother vat he did not	1 ,

Dear Family Member,


This is the last set of spelling words for your child for this school year. All of these words have importance at the end of our Reader, *The War of 1812*. As you work with your child on these words, ask him or her to use each word in a sentence in a way that will convey the meaning of the word in the context of what your child is learning about the war.

general	mortar	ragtag	knotty
peace	treaty	soldiers	Mississippi
traders	river	goods	highways
drains	orphan	fired	proud
streak	defend	hickory	

Tricky Word: New Orleans

Matching Pictures and Sentences

Write the number of the sentence that matches each picture in the box.



- 1. Watkins Llama has on pajamas.
- 2. Can you see the magic wand?
- 3. There was a trail of lava flowing down the volcano.



- 4. I love waffles with lots of butter for breakfast.
- 5. Please turn off the water when you are brushing your teeth.
- 6. Mom said not to wander away from her while we are in the store.
- 7. I am going to visit my grandma this weekend.
- 8. Wash your hands before you eat.
- 9. Do you like acorn or butternut squash?
- 10. My father has a wristwatch that my grandpa gave him.
- 11. Wanda Swan swims slowly across the big blue lake.
- 12. I took a big gulp and swallowed.

The End of the War

On January 8, 1815, the British attacked New Orleans. They planned on winning without much trouble. But they did not know how brave Andrew Jackson and his men were—or how good they were with their weapons.

The British soldiers had on bright red coats. A wave of them charged. Jackson's men crouched behind their walls. They took careful aim. Then they fired. Their bullets hit the first wave of British soldiers.

The British kept coming. Jackson and his men kept firing. The wall helped to keep them safe. When it was all over, the United States flag was still flying. The British gave up their attack.

The British took heavy losses. Two thousand of their men were killed or hurt. The U.S. Army lost no more than one hundred men. New Orleans was safe! Americans cheered for Andrew Jackson and the Battle of New Orleans.

After time passed, a letter arrived. It said that the war was already over. On December 24, 1814, the United States and Great Britain had signed a treaty to end the war. This was two weeks before the Battle of New Orleans! But Jackson and his men did not know that.

In those days news traveled slowly. There were no radios or television sets. There were no phones. There were no computers to send emails. A letter could only travel as fast as the man who carried it. It took a couple of weeks for news of the treaty to get from Europe to the United States. That is why Jackson and his men did not find out about the treaty until





after the battle. America's greatest victory in the War of 1812 came after the war was already over!

The War of 1812 lasted three years. It's hard to say who won. Both sides won battles. The British burned Washington, D.C. But the Americans won the Battle of New Orleans. "Old Ironsides" won a number of battles on the sea. But other U.S. ships were sunk. All in all, there was no clear winner.

It might seem as if the war was for nothing. But some things had changed. The Americans had battled together as a nation, and they had done it well. They had taken on the mighty British and had held their own. The world saw they were strong.

The end of the war marked the start of a new age in U.S. history. It was an age of national pride. The War of 1812 showed that the United States of America was here to stay.





Alphabetize Words



Read all of the words aloud. Then, write them in alphabetical order. Hint: You may want to number the words in the box first.

	general	mortar	ragtag	knotty	peace
	treaty	soldiers	Mississippi	traders	river
	goods	highways	drains	orphan	New Orleans
	fired	proud	streak	defend	hickory
1.			11		
2.			12		
3.			13		
4.			14		
5.			15		
6.			16		
7.			17		
8.			18		
9.			19		
10	·		20		

The War of 1812

Circle the correct answer.

- 1. During the War of 1812, the United States fought against
 - A. the Americans
 - B. the British
 - C. the French
 - D. the Spanish
- 2. During the War of 1812, the president of the United States was
 - A. Thomas Jefferson
 - B. Andrew Jackson
 - C. Dolley Madison
 - D. James Madison
- 3. Why were many Americans angry with the British in 1812?
 - A. The British were unfairly taxing the Americans.
 - B. The British had taken Dolley Madison prisoner.
 - C. The British were forcing Americans to serve in the British Navy by impressment and were also trading with Native Americans.
 - D. The British would not sell tea to the Americans.

- 4. What was the USS Constitution?
 - A. The USS *Constitution* was a fort that the British attacked during the War of 1812.
 - B. The USS *Constitution* was a ship that fought many battles during the War of 1812.
 - C. The USS *Constitution* was a document that declared the United States independent of Great Britain.
 - D. The USS *Constitution* was a building in Washington, D.C.
- 5. Why was the USS *Constitution* nicknamed "Old Ironsides"?
 - A. It was the first American ship made of iron.
 - B. It was a very old ship used during the Revolutionary War.
 - C. Even though it was attacked and hit by many cannon balls in different battles, the sides of the ship did not crumble and the ship did not sink.
 - D. It was nicknamed after Andrew Jackson, a general in the War of 1812.
- 6. Where is the White House?
 - A. Baltimore
 - B. New Orleans
 - C. Washington, D.C.



- 7. What happened to the President's House during the War of 1812?
 - A. Native Americans attacked and burned it.
 - B. The U.S. Army made a fort there.
 - C. Andrew Jackson wrote a song about it.
 - D. The British Army attacked and burned it.
- 8. Why did Mary Pickersgill make a flag for Fort McHenry?
 - A. The British soldiers asked her to make a big flag.
 - B. The old flag had been destroyed.
 - C. The American soldiers wanted a very big American flag for the fort.
 - D. She hoped that Dolley Madison would see the flag.
- 9. Who saw the attack on Fort McHenry and wrote a poem that begins, "O say can you see," that became our national anthem?
 - A. Francis Scott Key
 - B. Dolley Madison
 - C. Andrew Jackson
 - D. James Madison

10.		led the army that defended New Orleans during the of New Orleans?
	Α.	Francis Scott Key
	В.	Dolley Madison
	C.	Andrew Jackson
	D.	James Madison
11.	_	did the British and American soldiers still fight the Battle w Orleans after a treaty had been agreed to?
	A.	The soldiers in New Orleans were still angry with one another.
	В.	The soldiers in New Orleans did not agree with the treaty.
	C.	The soldiers in New Orleans did not know that the treaty had been agreed to.
	D.	The soldiers in New Orleans wanted to start a new war.
12.		two adjectives to describe Francis Scott Key and tell why hose them. Use examples of things that Key said or did.

A Letter from Mr. Mowse

Dear Boyz and Gurlz,

Greetings from yur old frend, Mr. Mowse! I hav really been injoying lisning to you and yur teecher reading and talking ubout the War of 1812. I am really lerning a lot.

I even lerned that the Star Spangld Baner is our nashunil anthim! But I still hav some kwestjins a ubout our flag and the werdz to our anthim. Maybe you can help me find the ansers!

Yur pal,

Mr. Mowse

Dear Boys and Girls,

Greetings from your old friend, Mr. Mowse! I have really been enjoying listening to you and your teacher reading and talking about the War of 1812. I am really learning a lot.

I even learned that "The Star-Spangled Banner" is our national anthem! But I still have some questions about our flag and the words to our anthem. Maybe you can help me find the answers!

Your pal,

Mr. Mowse

Here are some of Mr. Mowse's questions:

- 1. What do the words of our national anthem describe?
- 2. When singing our national anthem, how should people behave?
- 3. How do people show respect for the flag?
- 4. How did the poem Francis Scott Key wrote become our national anthem?

- 1. What are the three times during the attack on Ft. McHenry that Key looked for the flag?
- 2. How could Key see the flag in the middle of the night?
- 3. Why couldn't Key see the flag just before the sun came up?
- 4. Why was it important to Key to see if the flag was still flying after the attack ended?

Parts of Speech

Find examples of the following parts of speech in "The End of the War" and write them on the lines.

1.	common noun:	
2.	proper noun naming a person:	
3.	proper noun naming a person:	
4.	common noun:	
5.	proper noun naming a place:	
6.	common noun naming a thing:	
7.	adjective:	
8.	adjective and a noun:	
9.	verb:	
10.	verb to be:	
11.	adverb and a verb:	
12.	adverb:	

Use some of the words from the list on the front of the worksheet to make up your own sentences about Andrew Jackson.						



Complete or Incomplete Sentence?

Circle "complete" or "incomplete" for each of the following. If it is a complete sentence, place the correct punctuation in the sentence.

1.	The girls have some good news	complete	incomplete
2.	Got a puppy	complete	incomplete
3.	The cutest kitten	complete	incomplete
4.	Sam really likes pizza	complete	incomplete
5.	His name is Freckles	complete	incomplete
6.	Went to school	complete	incomplete
7.	The beach is fun	complete	incomplete
8.	Did you get the dress	complete	incomplete
9.	What time is the show	complete	incomplete
10.	Maybe Stacey	complete	incomplete

The War of 1812

A Report by Mr. Mowse

Select and mark the topic sentence "TS" and concluding sentence "CS" in this paragraph. Then, number the remaining sentences that provide supporting details in the correct order.				
	The British were kidnapping men from American ships to make them serve in the British Navy.			
	There were many reasons that the Americans declared war on the British in 1812.			
	This was called impressment.			
	But he finally decided and the United States went to war with Great Britain.			
	President Madison was not sure if he should declare war or not.			
	Also, the British were trading with Native Americans, which made the settlers in the west very afraid.			

supporting details in the correct order.				
	She rolled up the portrait and took it along with important American documents, so that the British would not get them.			
	The British burned Washington, D.C.			
	One important event during the War of 1812 was the attack on Washington, D.C.			
	Dolley Madison was alone at the President's House with just a few servants.			
	There were other battles during the War of 1812, but the attack on Washington, D.C., was one of the most important.			
	When she heard that the British were coming, Dolley Madison told her servants to cut out the portrait of George Washington from its frame.			

Select and mark the topic sentence "TS" and concluding sentence "CS" in this paragraph. Then, number the remaining sentences that provide

Staying on Topic

For each paragraph, underline the topic sentence and cross out the sentence that does not stay on the topic.

Vegetables come in many different colors. Some vegetables are green like beans and lettuce. Some vegetables are yellow like squash. Sometimes meat is red. Other vegetables, like carrots, are even orange.

I visit the dentist for a checkup two times a year. The dentist checks my teeth for cavities. A vet helps sick animals. Then, the dentist cleans my teeth and flosses them. After that, the dentist lets me pick out a toothbrush. When I leave the dentist's office, my teeth are so clean!

Clara jumps out of bed excitedly. Today is the day that her class is going to the zoo. As she brushes her teeth, Clara wonders what animals she will get to see at the zoo. Last week, Clara went with her dad to get the car fixed. She hopes that she'll get to see the tigers and the bears at the zoo. But she knows that even if she doesn't get to see them, her day will still be amazing.

Alphabetize Words

Write the words in the box in alphabetical order on the lines below. You may want to first number the words in the box.

	cymbal	cell	crest	cost	candle
	circle	cat	cubby	change	clam
1.					
1.					
2.					
2					
3.					
4.					
5.					·
6.					
7.					
8.					
ο.					
9.					
10).				

Find the Secret Message!

Find the hidden message by completing each sentence with a word from the box. Then match the numbers to the letters to reveal a secret message just for you!

water apple shampoo mistake appetite salt nap walrus radishes cable drama squatted washed halo

- 1. May I have an _____ and a glass of _____ for snack after my _____?
- 2. I made a ____ and used the pepper instead of the ____ 1
- 3. The trainer _____ down to feed a fish to the ____ swimming in the pool at the zoo.
- 4. I wore a ____ as part of my costume in the ___ we performed at school.
- 5. My mom put ____ in the salad.

waterappleshampoomistakeappetitesaltnapwalrusradishescabledramasquattedwashedhalo

- 6. The telephone ____ _ _ _ _ _ fell down from the telephone pole in the storm.
- 7. I ____ my hair with _____.

 1
 2
 3
 4
 5
 6
 7

 8
 9

Staying on Topic



For each paragraph, underline the topic sentence and cross out the sentence that does not stay on the topic.

Summer is the best season. When it is summertime, I get to swim in the lake by my house. I also get to go to the beach with my family. When it is wintertime, I get to go sledding. That is why I like summer best of all.

Last Halloween, Linda dressed up in a pink, silk princess costume. She even wore a silver crown on her head. Carly wore a witch costume. She really looked like a princess. Linda's princess costume was great!

Gertrude did not enjoy her walk in the forest. As she walked, branches from the trees scratched her arms and legs. It was very hot and there were lots of flies. Gertrude really likes to eat French fries. Then, there was a loud howling in the forest that really scared Gertrude. She decided that the next time she takes a walk, she will walk in the park!

The Writing Process for Reports

Plan



- 1.
- 2. _____
- 3._____

Draft



- 4. _____
- 5. _____

Edit



- 6. _____
- 7._____
- 8. _____



Report Editing Checklist

Ask yourself these questions as you edit your draft.


1.	Do I have a title?	
2.	Have I organized information into paragraphs that relate to my topic?	
3.	Does every paragraph have a topic sentence?	
4.	Is every topic sentence indented?	
5.	Does every paragraph have other sentences in a logical order that provide details supporting the topic sentence?	
6.	Does every paragraph have a concluding sentence?	
7.	Do all of my sentences start with uppercase letters?	
8.	Do all of my sentences end with a final mark? (. ? or !)	
9.	Have I checked my spelling?	
10.	Have I added other things such as illustrations to make my report interesting?	

Topic Sentences and Concluding Sentences

Read the sentences that go with each topic. Then, write a topic sentence and a concluding sentence for each topic. Remember to indent the topic sentence.

1. Topic: Summer	
One of the best things about summer is that we don't have so I have the whole day to do lots of fun things. Another good to about summer is that it is hot and sunny so I can go swimmi almost every day. And since it stays light out later at night, no lets me go to the park after dinner to play ball with my frience	hing ng ny mom

2.	Topic: Class Trip
Bar gor had	t, we all got on a bus that took us from school to the harbor at tery Park. Then we took a boat to the Statue of Liberty. Then we to climb up inside the statue. When it was time for lunch, we a picnic outside on the grass near the statue. Then it was time to eack to school.



Topic Sentences and Concluding Sentences



Read the sentences that go with each topic. Then write a topic sentence and a concluding sentence for each topic. Remember to indent the topic sentence.

1.	Topic: A Best Friend
you best keep	eone who is a best friend likes doing many of the same things do. A best friend is also someone you can trust. You can tell a friend things that you might not tell anyone else and he will it a secret. A best friend is also someone who will stick up for and will help you out.

2. Topic: USS Constitution

The USS *Constitution* was nicknamed "Old Ironsides" during the War of 1812 because no matter how many cannon balls were fired by the British and how fierce the battle, the ship was not destroyed and managed to keep fighting. It was never defeated in any battle during the war. You can still visit the USS *Constitution* today in Boston where it is in the harbor.

Spelling Assessment

1. ______ 11. _____

2. ______ 12. _____

3. ______ 13. _____

4. ______ 14. _____

5. ______ 15. _____

6. ______ 16. _____

7. ______ 17. _____

8. ______ 18. _____

9. _______ 19. _____

10. _____

Tricky Word:

*				
	1.	 	 	
	2			
	2.			
	3.			
	4.			

Identify Topic and Irrelevant Sentences

Read all of the sentences in each set. One of the sentences in each set is a topic sentence; underline that sentence. Most of the other sentences in the set are supporting details for the topic sentence. But there is one sentence in each set that does not belong because it does not stay on the topic. Cross out this sentence.

Set 1:

If you are interested in art, there are many art museums that you can visit.

If you like going to shows, you can choose from many different dramas and plays.

New York City is a wonderful place to visit.

There are also many different kinds of restaurants, so you can find just about anything you want to eat.

Valentine's Day is in February.

Set 2:

You must be sure to give a dog food and clean water each day.

Taking care of a dog as a pet is a big responsibility.

Birds make their nests in the spring.

You also need to walk a dog or let him outside at least three times a day.

It is important that a dog has a comfortable, dry place to sleep.

Set 3:

Francis Scott Key wrote a poem while watching the attack on Fort McHenry.

Andrew Jackson led the army in the Battle of New Orleans.

This poem later became a song known as "The Star-Spangled Banner," which is now our national anthem.

Key watched the American flag at Fort McHenry during the entire battle.

He was inspired to write the poem when he saw that the flag was still waving at Fort McHenry the morning after the battle.

Taking Notes on "Our National Anthem"

1. What do the words of our national anthem describe?

2. When singing our national anthem, how should people behave?

-	m Francis Scott Key wrote become our
_	-
How did the poen national anthem?	-
-	-
_	-
_	-

Taking Notes on "Making Sense of the National Anthem"

	the three times during the attack on Fort McHen ooked for the flag?
,	8
How could	d Key see the flag in the middle of the night?

Why c	ouldn't Key see the	e flag just bef	ore the sun c	ame up:
	vas it important to ne attack ended?	Key to see if	the flag was	still flyin
		Key to see if	the flag was	still flyin
		Key to see if	the flag was	still flyin
		Key to see if	the flag was	still flyin
		Key to see if	the flag was	still flyin
		Key to see if	the flag was	still flyin
		Key to see if	the flag was	still flyin

The Young Mouse

Once upon a time there was a young mouse who had never left his	14
mother's side. One day the young mouse went outside for a walk	26
to explore. But it was not long until he came running back to his	40
mother.	41
"Mother! Mother!" said the young mouse. "What a scare I have had!	53
I was walking along when I saw two strange animals. One of them	66
looked a lot like me. She had paws and a tail. She looked soft, and	81
kind, and graceful.	84
"But the other one was a scary monster! You should have seen him!	97
He had just two legs and scratched at the ground with his claws. He	111
kept beating his arms. He was ugly, too. He had no fur, just feathers,	128
and he had big red flaps hanging from his head and neck. But what	138
scared me the most was the awful sound he made. It sounded like	151
cock-a-doodle-doo!"	156

The young mouse went on. "I wanted to say hello to the nice animal	170
that looked like me. She was so lovely, and she looked so good and	184
gentle. She had thick, glossy hair and a modest face. As she looked at	198
me, she waved her fine, long tail and smiled. I think she was about	212
to speak to me when the other animal let out his awful scream. I was	227
so scared that I ran for my life. I didn't even have time to smile back	243
at the nice animal. It is such a shame. I would have liked to meet	258
that lovely animal."	261
that lovely animal." "My son," said the mother, "the animal that scared you was a rooster.	261274
"My son," said the mother, "the animal that scared you was a rooster.	274
"My son," said the mother, "the animal that scared you was a rooster. He may look and sound scary, but he would never harm you. The	274 287
"My son," said the mother, "the animal that scared you was a rooster. He may look and sound scary, but he would never harm you. The other animal that you saw was a cat. She may look good and gentle,	274 287 301

me and remember that things are not always what they seem to be."

357

The Young Mouse

- 1. Which animal in the story had never left his mother's side?
 - A. The young cat had never left his mother's side.
 - B. The young rooster had never left his mother's side.
 - C. The young mouse had never left his mother's side.
 - D. The young fox had never left his mother's side.
- 2. When it says the animal never left his mother's side, it means . . .
 - A. The animal was stuck to his mother's side.
 - B. The animal always stayed next to or close by his mother.
 - C. The animal always agreed with his mother.
 - D. The animal always stayed on the right side of his mother.
- 3. Which animal was the young mouse most afraid of?
 - A. He was most afraid of the cat.
 - B. He was most afraid of the rooster.
 - C. He was most afraid of the fox.
 - D. He was most afraid of the dog.
- 4. Why did the young mouse want to meet the cat?
 - A. He liked the way she looked.
 - B. The cat saved him from the rooster.
 - C. The cat and his mother were best pals.
 - D. His mother told him that cats are nice.

5. Why did the young mouse run for his life?

- A. He was scared of the cat.
- B. He was scared of the loud noise the rooster made.
- C. His mother told him to run.
- D. He was scared when a hunter fired a gun.

6. What did the mother mouse explain to her son?

- A. She explained that roosters are very bad animals.
- B. She explained that he was scared of the wrong animal.
- C. She explained that roosters like to eat cats.
- D. She explained that cats are nothing to be scared of.

7. If the rooster had not made the cock-a-doodle-doo noise, what probably would have happened?

- A. The rooster and the mouse would have become pals.
- B. The rooster would have chased the mouse.
- C. The cat would have eaten the mouse.
- D. The mouse would have chased the cat.

8. What is the moral of this story?

- A. Never trust a rooster.
- B. Do unto others as you would have them do unto you.
- C. Things are not always what they seem to be.
- D. Better late than never.

Teacher Name	_ Student Name	
Ben	chmarks	
Reading Comprehension:		
Students who answer 5 or fewer out of 8 correct	ctly appear to have poor pre	paration for Grade 3
Students who answer 6 out of 8 questions corre	ctly appear to have adequat	e preparation for Grade 3
Students who answer 7 or more of 8 questions	correctly have outstanding 1	preparation for Grade 3.
Fluency:		
Students who score in the 25th or lower percer	ntile are below grade level.	
Students who score in the 50th percentile are o	n grade level.	
Students who score in the 75th - 90th or above	percentile are above grade l	evel.
Word Reading in Isolation:		
Students who score 48 or fewer words out of 7	0 correctly have poor prepa	ration for Grade 3.
Students who score 49-59 out of 70 correctly h	ave adequate preparation f	or Grade 3.
Students who score 60 or more out of 70 correct	ctly have outstanding prepa	aration for Grade 3.
Те	est Scores	
Silent Reading Comprehension Score	/8 and	% accuracy
W.C.P.M.	and	percentile
Oral Comprehension Score	/6 and	% accuracy
Word Reading in Isolation	/70 and	% accuracy
Recommended Placement for Next Year		
Needs intensive remediation	Below level	
On level	Above level	

Missed Letter-Sound Correspondences

List missed letter-sound correspondences (from Worksheet 21.2):	
Other notes (missing literal or evaluative questions, confidence level, etc.):	



Report Draft

tle:	

Name _____



Report Draft

Гitle:	 	

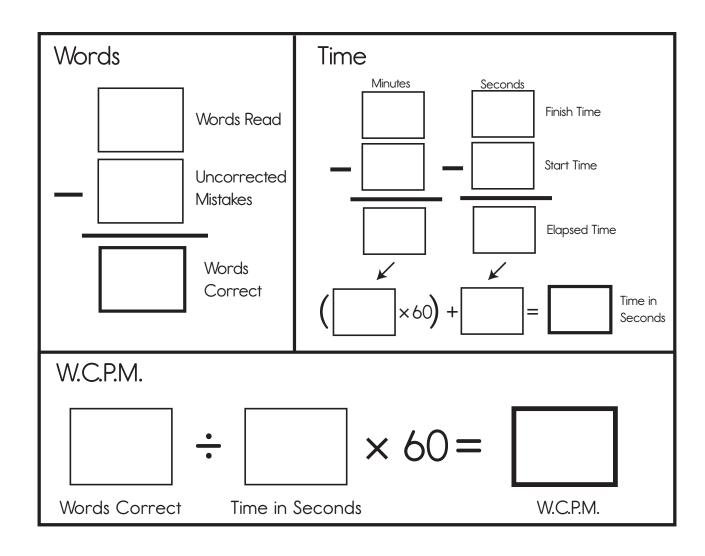
W.C.P.M. Calculation Worksheet

Student:

Date:

Story: The Young Mouse

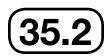
Total words in story: 357



Compare the student's W.C.P.M. score to national norms for Spring of Grade 2 (Hasbrouck and Tindal, 2006):

Reading Time		National Percentiles
for this story	W.C.P.M.	for Spring, Grade 2
2:35	141	90th
3:05	118	75th
4:05	91	50th
4:55	74	
5:55	62	25th
8:00	46	
11:35	31	10th

Word Reading in Isolation Assessment					
1.	knee	shake	line	phone	accuse
2.	school	booked	cookie	shook	author
3.	auto	metal	emotion	actor	bird
4.	churn	burst	water	cowboy	shower
5.	sweater	unite	station	blue	uniform
6.	cue	athlete	daughter	sausage	faucet
7.	bounce	choice	awful	germ	paper
8.	mermaid	bark	torch	fetch	city
9.	pencil	voice	rinse	baby	raincoat
10.	afraid	clay	noble	echo	goes
11.	snow	oatmeal	spider	mighty	lie
12.	drying	reflex	repeat	bunnies	believe
13.	month	come	apple	nickel	appetite
14.	myth	key	also	orchard	taxi



Word Reading in Isolation Scoring Sheet

		Word Kea	Word Reading in Isolation Scoring Sheet	it.	
10	o	q	ပ	ס	Φ
-	knee	shake	line	phone	accuse
	/n/ /ee/	/sh/ /ae/ /k/	/l/ /ie/ /n/	/f/ /oe/ /n/	/s/ /k/ • /k/ /ne/ /z/
					ə • digraph
8	school	booked	cookie	shook	author
	/s/ /k/ / <u>oo</u> / /l/	/b/ /oo/ /k/ /t/	/k/ /oo/ /k/ • /ee/	/sh/ /oo/ /k/	/aw/ • /th/ /er/
			digraph • open		digraph • r-controlled
ဗ	auto	metal	emotion	actor	bird
	/aw/ • /t/ /oe/	/m/ /e/ /t/ • /ə/ /l/	/u/ /e/ /sh/ /oe/ • /sh/ /e/ /u/	/a/ /k/ • /t/ /er/	/b/ /er/ /d/
O	digraph • open	e • pesolo	open • open • a	closed • r-controlled	
4	churn	burst	water	cowboy	shower
	/ch/ /er/ /n/	/b/ /er/ /s/ /t/	/w/ /o/ /t/ • /er/	/k/ /ou/ • /b/ /oi/	/sh/ /ou/ • /er/
			closed • r-controlled	digraph • digraph	digraph • r-controlled
5	sweater	unite	station	plue	uniform
	/s/ /w/ /e/ /t/ • /er/	/ue/ • /n/ /ie/ /t/	/s/ /t/ /ae/ • /sh/ /ə/ /n/	/ <u>oo</u> / /// /q/	/ue/ • /n/ /i/ /f/ • /or/ /m/
O	digraph • r-controlled	open • digraph	e • e oben • e		open • closed • r-cont.
9	ene	athlete	daughter	sausage	faucet
	/k/ /ue/	/a/ /th/ • /l/ /ee/ /t/	/d/ /aw/ • /t/ /er/	/s/ /aw/ • /s/ /i/ /j/	/f//aw/•/s//e//t/
		closed • digraph	digraph • r-controlled	digraph • digraph	digraph • closed
ր 2	ponnce	choice	awful	germ	paper
	/s/ /u/ /no/ /q/	/ch/ /oi/ /s/	/aw/ • /f/ /ə/ /l/	/j/ /er/ /m/	/p/ /ae/ • /p/ /er/
			digraph • ə		open • r-controlled
<u></u> &	mermaid	bark	torch	fetch	city
	/m/ /er/ • /m/ /ae/ /d/	/b/ /ar/ /k/	/t/ /or/ /ch/	/f/ /e/ /ch/	/s/ /i/ /t/ • /ee/
<u> </u>	r-controlled • digraph				closed • open

		Word Read	Word Reading in Isolation Scoring Sheet	et	
	а	q	v	ō	Ф
ဝ	pencil	Voice	rinse	baby	raincoat
	/l/ /e/ /s/ • /u/ /e/ /d/	/v/ /oi/ /s/	/r/ /i/ /n/ /s/	/b/ /ae/ • /b/ /ee/	/r/ /ae/ /n/ • /k/ /oe/ /t/
	e • pasolo			open • open	digraph • digraph
9	afraid	clay	noble	echo	goes
	/ə/ • /f/ /r/ /ae/ /d/	/k/ /l/ /ae/	/l/ /e/ /q/ • /əo/ /u/	/e/ /k/ • /oe/	/g/ /oe/ /z/
	e • digraph		e • uedo	closed • open	
-	snow	oatmeal	spider	mighty	lie
	/s/ /u/ /oe/	/oe/ /t/ • /m/ /ee/ /l/	/s/ /p/ /ie/ /d/ /er/	/m/ /ie/ • /t/ /ee/	/l/ /ie/
		digraph • digraph	open • r-controlled	digraph • open	
12	drying	reflex	repeat	bunnies	believe
	/d/ /r/ /ie/ •/i/ /ng/	/r/ /ee/ • /f/ /l/ /e/ /x/	/r/ /ee/ • /p/ /ee/ /t/	/b/ /u/ /n/ • /ee/ /z/	/b/ /e/ /l/ • /l/ /ee/ /n/
	open • closed	open • closed	open • digraph	closed • digraph	ə • digraph
13	month	come	apple	nickel	appetite
	/m/ /n/ /th/	/k/ /u/ /m/	/a/ /b/ • /e/ /l/	/n/ /i/ /k/ • /ə/ /l/	/a/ /p/ • /ə/ • /t/ /ie/ /t/
			e • pesolo	e • pesolo	closed • • • digraph
4	myth	key	also	orchard	taxi
	/m/ /i/ /th/	/k/ /ee/	/aw/ /l/ • /s/ /oe/	/or/ • /ch/ /er/ /d/	/t/ /a/ /x/ • /ee/
			digraph • open	r-controlled • r-cont.	closed • open

Writing Rubric for the War of 1812 Report

4 Information is appropriately organized by paragraphs

Each paragraph includes a strong topic sentence that is indented

Each paragraph has multiple sentences with details supporting the topic sentence

Supporting sentences in each paragraph are organized in a coherent order

Each paragraph has a strong concluding sentence

No errors in grammar, capitalization, or punctuation

References are properly listed and formatted

An appropriate illustration is included

Information is appropriately organized by paragraphs

Each paragraph includes a topic sentence that is indented

Each paragraph has multiple sentences with details supporting the topic sentence

Supporting sentences in each paragraph are organized in a coherent order

Each paragraph has a good concluding sentence

Few errors in grammar, capitalization, or punctuation

References are listed, though may not be correctly formatted

An appropriate illustration is included

Information is appropriately organized by paragraphs

Paragraphs include topic sentences, but may not have been indented

Paragraphs have sentences with some details supporting the topic sentence

Some supporting sentences in paragraphs are not properly sequenced

Paragraphs have weak concluding sentences

Some errors in grammar, capitalization, or punctuation

References are listed, though may not be correctly formatted

An appropriate illustration is included

1 Information is not organized by paragraphs
One or more topic sentences are missing or unclear
Few sentences with details supporting the topic sentence
Supporting sentences in paragraphs are not properly sequenced
One or more concluding sentences are missing or unclear
Many errors in grammar, capitalization, or punctuation
References are not listed
No illustration

Teacher Comments:

2

Our National Anthem

A national anthem is a special **patriotic** song. Many countries have a national anthem. People sing a national anthem to show that they are proud of their country.



In the United States, our national anthem is "The Star-Spangled Banner." The words to this song were written by Francis Scott Key during the War of 1812. The song describes what Key saw during the attack on Fort McHenry.

After the attack, he saw the United States flag, or in his words, the "star-spangled banner."

We sing "The Star-Spangled Banner" before baseball games and other sporting events. We sing it on holidays like the Fourth of July. We sing it on special days when we gather together. Sometimes we sing it at school. We sing it to show that we care about our country.

In the United States, we always stand when we sing the national anthem. If you are playing or talking and you hear this song, you should stop what you are doing and turn to face a flag. You may wish to place your right hand over your heart. You should stand still and look at the flag until the song is over. You should never talk or giggle or fool around during the national anthem.

During the national anthem, you will see men taking off their hats. You may also see soldiers **saluting** the flag. They **salute** by bringing their right hand up to their head or the tip of their hat. Also, the flag should never touch the ground. These are all ways of showing respect for the U.S. flag and pride in our country.



You know that "The Star-Spangled Banner" was written by Francis Scott Key. But did you know that it was not always our national anthem? In fact, it took more than one hundred years for it to become our national anthem.

When it was first written, "The Star-Spangled Banner" was not a song. It was a poem. A little later, people took the words and set them to music. They sang the words to a tune that was popular at the time. Do you ever change the words to songs you know? That's what people did with "The Star-Spangled Banner." They took an old tune and gave it different words.

Soon, lots of people were singing "The Star-Spangled Banner." It was a big hit!

"The Star-Spangled Banner" became a popular national song. People all over the nation liked to sing it. But they also liked to sing lots of other songs, and we still sing some of them today. Do you know "Yankee Doodle?" What about "My Country, 'Tis of Thee?" Have you ever sung "America, the Beautiful?" These are all **patriotic** songs that we sing to show how we feel about our country.

If you went to a big **state dinner** at the White House one hundred years ago, the band might have played "The Star-Spangled Banner." Or it might have played "Yankee Doodle," or "My Country, 'Tis of Thee." At that time, the United States did not have a national anthem. It had a set of national songs. Then, in 1931, Congress made "The Star-Spangled Banner" the national anthem.

"The Star-Spangled Banner" is sung to show that we love our country. It is one of the things that unite us as a people. So when you sing it, sing it with pride!



Making Sense of The National Anthem

Francis Scott Key wrote "The Star-Spangled Banner" almost two hundred years ago. There are some old words in the poem. Some parts can be hard to understand. Let's look at the words and try to make sense of them.

On the next page is the first verse of the song, the part that we sing before a sporting event. Can you read it two or three times?

"O'er" is a short form of the word "over."

To make sense of the "The Star-Spangled Banner," it helps to think of what Francis Scott Key was doing the night he wrote it. Key was watching the attack on Fort McHenry. In the poem he describes the attack as a "perilous fight." That means it was a dangerous battle.

During the battle, Key kept his eye on Fort McHenry. In the poem he mentions the ramparts, or walls, of the fort. But what Key talks about the most is the U.S. flag that he could see flying over the fort.

Key says the flag is "spangled," or dotted, with stars. He also talks about its "broad stripes." When the wind blows, Key says these stripes blow back and forth. They look like they are "streaming" or rippling in the air. Have you ever seen a flag look that way?

In the poem, Key describes three different times when he looked for the flag. First, he tells us he looked for the flag at "the twilight's last gleaming," or just as the sun set. Since it was not dark yet, Key could see. He saw that the flag was still flying over the fort. That was good. It means that the troops had not given up.

Key tells us he also looked for the flag at night. You might think he would not be able to see much at night. But Key explains that the "rocket's red glare" and the "bombs bursting in air" lit up the night sky. These flashes of light helped him see. They gave him "proof" that the flag was still flying.

Key looked for the flag again just before dawn. This time he could not see it. Remember, the attack on the fort had stopped just before dawn. There were no more "bombs bursting in air." There was no more "rocket's red glare." It was dark. Was the flag still flying? Had the troops in the fort given up? Or had the British? In the time before the sun rose, Key did not know. At that time, he had a lot of questions, but not a lot of answers.





Look back at the words Key wrote. Do you see the question marks? There are three of them. An important thing to understand about our national anthem is that it starts with a set of questions.

In the first lines, Key asks a question:

"O say can you see by the dawn's early light

What so proudly we hailed at the twilight's last gleaming?"

Wow! That's a long sentence. Suppose we broke it up into shorter sentences and used simpler words. Then it might sound like this: "The sun is coming up. Tell me, my friend, can you see the flag? Remember? We saw it last night at sunset. Now the night has passed. Is it still there?"

In the last lines of the song, Key asks another question. He says,

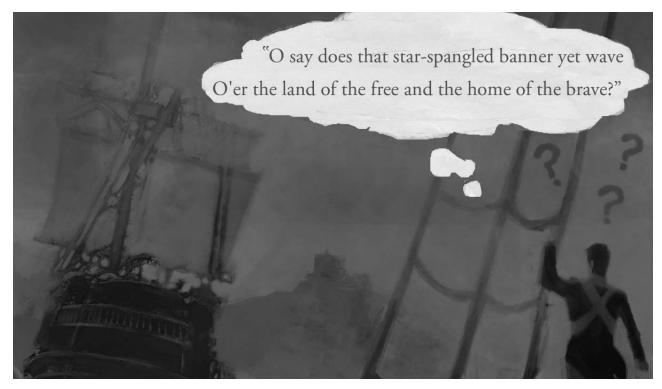
"O say does that star-spangled banner yet wave

O'er the land of the free and the home of the brave?"

The "star-spangled banner" is the American flag. "The land of the free and the home of the brave" is what Key calls his country. It's another name for the United States. So Key is really asking the same thing he asked before. He is asking, "Is our flag still waving?"

Key asks these questions, but it might seem like he never answers them. In fact, he does. If you ever get a chance to read the rest of the poem, you will see that Key answers his own questions a little later. There is a part later in the poem where he says, "Yes! The flag is still flying! Hooray!" But that is in a part of the poem that we don't sing very much. Most of the time we only sing the part with the questions. We don't sing the part with the answers.

So the next time you hear the national anthem, think of Francis Scott Key. Think of him watching the bombs bursting over Fort McHenry. Think of him checking on the flag and wondering if it's still flying. If you keep your eyes on the flag during the song, you will be doing just what Francis Scott Key was doing that night long ago.





'ph' > /f/: Fill in the Blanks

Use the best word from the box to to complete each sentence.

dolphin graph elephant pharmacy phobia
phone trophy phase phonics phony

- 1. The bar ______ shows that we like green apples best of all.
- 2. Dad will call on his cell ______.
- 3. My two year-old sister is in a stubborn ______.
- 4. Mom needs to stop by the ______ to pick up the pills that the doctor prescribed for my sore throat.
- 5. A _____ lives in the sea, but it is a mammal that breathes air.

dolphin	graph	elephant	pharmacy	phobia
phone	trophy	phase	phonics	phony

- 6. We study _____ every day in reading.
- 7. I have a fear, or ______, of spiders.
- 8. He is such a fake, he is ______.
- 9. The first place winner in the spelling bee got a
- 10. We fed peanuts to the baby ______ at the zoo.

Practicing 'ph' > /f/

Circle letter(s) in each column to make a word to fill in the blank.

1. She has a _____ snake.

ph	u	ff	y
f	О	n	ea

2. Please use my cell ______ to call 911.

ph	u	ff	y
p	О	n	e

3. I can see the _____ swimming by the ship.

d	u	1	f	e	n	S
Ъ	О	t	ph	i	m	Z

4. The acorn just sprouted, and the oak tree is in the seedling _____ of growth.

f	a	Z	i
ph	u	s	e

5. We learn ______ so that we will be better readers.

f	u	e	g	Z
ph	О	n	i	cs

6. Please tell me if this is a sentence or a ______.

ph	rr	i	S	ee
ff	r	a	Z	e

7. I have a fear, or ______, of snakes.

f	u	Ь	e	О
ph	О	d	i	a

8. I can sing the _____ song.

e	f	a	d	e	t
al	ph	u	Ь	k	k

9. The ringing _____ woke me up.

t	i	1	a	ph	О	n	e
k	e	11	e	ff	u	m	e

10. We will make a bar ______ of our favorite candy.

gl	e	ph
gr	a	ff

Spelling Words Lessons 1–5

Use the clues to find the words from the box and solve the puzzle. Hint: You will not use all of the words in the word box.

noise	night	kneel	wrinkle	ripple
ferret	whistle	window	western	jungle
jolly	ginger	gentle	margin	photo
dolphin	graph	finish	traffic	Britain

Across

- 2. A mammal that swims in the sea
- 3. Soft and kind
- 4. Not day
- 6. You blow this to make a sound
- 8. Happy

Down

- 1. Sounds
- 3. A spicy cake-like bread
- 5. Lots of cars and trucks
- 7. To stoop
- 8. Monkeys live here



	1]					
	1.						
2.							
		<u> </u>					
3.							
			I		l		
4.			5.				
						7.	
		6.					
		0.					
				J	8.		

© 2013 Core Knowledge Foundation



Tricky Spelling 'ea': Word Sort

Sort the words by sound.

peach	bread	dead	cream	dream
health	dread	deaf	mean	wealth
spread	sweat	scream	thread	seam
tread	stream	team	beaver	steam

'ea' > /ee/ (<i>beach</i>)	'ea' > /e/ (<i>head</i>)



Spelling Words Lessons 6–10

Use the clues to find the words from the box and solve the puzzle. Hint: You will not use all of the words in the word box.

after	barber	camera	difference	birthday
swirling	perform	thirteen	chirping	burden
furnace	hamburger	turtle	organize	marker
parcel	ramparts	safari	acorn	informer
war				

Across

- Use this to snap a photo 1.
- Another word for package 4.
- You have one every year
- 8. Birds are doing this

Down

- Not before 2.
- Someone who cuts men's hair 3.
- 5. This is served on a bun
- 6. Heavy load
- 11, 12, ____, 14 7.



	1.			2.	3.	
			4.			
				5.		
6.						
			7.			
					T	
		8.				
	1					



Verbs and Adverbs

Draw a wiggly line under the verb. Then, draw a triangle around the adverb. Then answer the question.

1.	Jesse	ran	quic	kl	y.
	<i>J</i>		1		1

How did Jesse run?

2. The flower bloomed early.

When did the flower bloom? _____

3. I dunked the cookie completely.

How did I dunk the cookie? _____

4. The ice cream melted quickly.

How did the ice cream melt? _____

5. The horse noisily crunched the carrot.

How did the horse crunch the carrot?

6.	The stars sparkled brightly.
	How did the stars sparkle?
7.	The bat flew blindly into the night.
	How did the bat fly?
8.	Jane gladly went to the store.
	How did Jane go to the store?
9.	The water was instantly hot.
	When was the water hot?
10.	My birthday arrives yearly.
	When does my birthday arrive?

R-controlled Vowels: Find the Secret Message!

Use the best word from the box to fill in the blank for each sentence. Then, use the numbered letters to help you find the secret message.

forward	diary	calendar	alligator	vapor
butter	forgot	author	dollars	collar

1. The person who writes a book is called an

- 2. My shirt ____ is crooked.
- 3. Don't go back! Go

____!

- 5. It will cost ten ____ _ _ _ _ _ _ _ _ _ _ _ _ _ _ to buy the toy truck.
- 6. I _____ to turn off the stove when I left home.
- 7. Sam likes ____ on warm bread.

forward	diary	calendar	alligator	vapor
butter	forgot	author	dollars	collar

- 8. My sister writes in her ____ every night before she goes to bed.
- 9. The water _____ turned into fog.
- 10. It is a new month; please turn the _____ page.

Now solve the secret message by writing the letters that match the numbers.



Complete or Incomplete Sentences

Circle the correct answer and add punctuation if it is a complete sentence.

1. Cute kitty cat	Complete	Incomplete
2. Polar bears swim	Complete	Incomplete
3. Crunch a bunch	Complete	Incomplete
4. Wilbur the cat	Complete	Incomplete
5. Spin spool swirl	Complete	Incomplete
6. It's fun to swirl	Complete	Incomplete
7. I like to joke	Complete	Incomplete
8. The dog will run	Complete	Incomplete
9. Fast swift quick	Complete	Incomplete
10. Do you run	Complete	Incomplete

Spelling Words Lessons 11–15

Use the clues to find the words from the box and solve the puzzle. Hint: You will not use all of the words in the word box.

revenge	large	judge	fudge	nudge
huge	nation	attention	direction	fraction
locomotion	stations	option	action	change
range	cottage	addition	caption	Europe

Across

- 1. You are driving in the wrong _____.
- 3. Listen and pay ____!
- 4. Another word for a country
- 6. Small house
- 7. A kind of candy

Down

- 2. Words under a photo
- 3. Opposite of subtraction
- 5. Very big
- 6. To make different



1.		2.				
	3.					
		4.				
					5.	
					5.	
					5.	
		6.			5.	
		6.			5.	
		6.			5.	
		6.			5.	
		6.			5.	
		6.			5.	
7.		6.			5.	



Tricky Spelling 'ch': Word Sort

Sort the words by sound.

ache	anchor	screech	ranch	rich
orchid	stomach	orchestra	porch	change
chemical	munch	chord	child	coach
chorus	grinch	lunch	echo	headache

'ch' > /ch/ (<i>chin</i>)	'ch' > /k/ (<i>school</i>)

Run-On Sentences

Rewrite each run-on sentence as two separate sentences, adding the correct punctuation and capitalization.

crub your l	oack wash your neck.
A long soak	in the tub will be nice a warm robe is cozy.
woke up to	oo early to leave for school I ate breakfast.
The bus is c	rowded we sit three to a seat.

Practice 'i' > /ee/ (ski)

Use the clues to find the words from the box and solve the puzzle.

piano	pizza	patio	kiwi	media
alien	radio	India	taxi	confetti

Across

- It has 88 black and white keys. 2.
- Could be from another planet 5.
- TV is a type of _____. 6.
- Outdoor deck or sitting place 7.
- Car for hire 8.
- Fuzzy food that is green inside 9.

- Little bits of paper thrown at a party or celebration 1.
- A slice is the shape of a triangle 2.
- An AM and FM car _____ 3.
- A country in the Far East 4.



			1.						
2.				3.				4.	
				5.					
						1			
		6.							
	7.						8.		
					1				
		9.							

Spelling Words Lessons 16–20

Use the clues to find the words from the box and solve the puzzle. Hint: You will not use all of the words in the word box.

Madison	president	Congress	British	Washington
impressment	cannon	death	Dolley	merchant
hawk	monarchy	navy	Ironsides	

Across

2	TZ · 1			• .1	
3.	Kidnapping	men to	Cerve	ın th	e nava
J•	Manapping	IIICII (C	J SCI VC.	111 (11	.C IIavy
	11 0				•

When one dies 8.

- A person who sells things
- The Senate is part of this 2.
- The head of the U.S.A. 4.
- The group of soldiers who fight battles at sea 5.
- Also a bird 9.

								1.
					ı			
				2.				
3.		4.					5.	
			7.					
	8.			9.				
	0.			J.				

Spelling Words Lessons 21–25

Use the clues to find the words from the box and solve the puzzle. Hint: You will not use all of the words in the word box.

ransacked	White House	harbor	flag	stripes
ship	commander	rockets	McHenry	brave
poem	anthem	dawn	troops	bomb

Across

- Mary Pickersgill made this 1.
- They defended the fort 3.
- 5. In charge of a ship
- 11. President's home
- Old Ironsides is one 13.
- 14. Our flag has red and white ones

- It explodes 6.
- When the sun rises 7.
- 8. Fort _____
- 10. Key saw their red glare
- 12. Where ships anchor

1.									
			•	6.					
		3.							
						-			
					•				8.
5.				7.					
						-			
	10.			11.			12.		
						14.			
	13.						 		



'a' > /o/ Following 'w': Fill in the Blanks

Use the best word from the box to complete each sentence.

swamp	wander	want	swat	water
swab	swallowing	wash	swap	watch

- 1. The plant needs ______.
- 2. Can we ______ books after we each finish reading our own?
- 3. Your socks are dirty. You should ______ them.
- 4. Mom loves to _____ the birds.
- 5. Sometimes when I go shopping, I just like to around the store, looking at everything.
- 6. Is that a gift that she would _____?
- 7. The puppy loves chewing and _____ treats.
- 8. The nurse used a piece of cotton to ______ and clean my cut.
- 9. I would not want to swim in a muddy _____!
- 10. There were so many flies at the beach, I used my towel to _____ them.



Spelling Words Lessons 26–30

Use the clues to find the words from the box and solve the puzzle. Hint: You will not use all of the words in the word box.

battle	port	ragtag	knotty	peace
treaty	soldiers	river	Mississippi	traders
goods	highways	drains	orphan	Ghent

Across

- 2. The Mississippi is one
- 5. You drive on these in cars
- 6. Another word for troops
- 7. Water flows down these in sinks and bathtubs
- 9. A child whose parents are no longer living
- 11. New Orleans is one
- 13. When two armies fight each other

- 1. A big river that runs from north to south in the middle of the United States of America
- 3. Products for sale
- 4. A little of this, a little of that
- 8. Full of holes
- 10. An agreement to end a war
- 11. An antonym for war
- 12. People who buy and sell for a living



							1.						
						2.							
											l		3.
		4.											
						1							
5.									Γ	T		Γ	
	1			ı	ı	1	6.						
7.											İ		
						1			Г	8.			
					9.								
						1		Γ	Ι				
					10.	-	11.						
				1									
			12.			_							
		13.											



'a' > /o/ and 'al' > /aw/: Fill in the Blanks

Use the best word from the box to complete each sentence.

gra	andma	walnut	wallet	squat	tall	ball	
S	mall	lava	wall	salt	pajamas	father	
1.	Please p	oass the pepp	er and the				
2.	After molten cools, it turns into hard rock.						
3.	Justin is short, but I am						
4.	Dad stuck the cash in his						
5.	Would you like a big slice of cake or a slice?						
6.	I had to down to look under the counter for the pencil I dropped.						
7.	Dad is a synonym for						
8.	There is	s a painting l	nanging on th	ne	·		
9.	Jeff kicl	xed the rubb	er	to the en	nd of the playg	ground.	
10.	Please p	eass the nutcr	acker so I ca	n crack open	the	·	
11.	Му	b	aked cookies	with me.			

On Saturday, I like to get up late and have breakfast in my

12.

Writing Paragraphs

Underline the three sentences about playing outside, and then number them in the order you think makes the most sense. Then, write the sentences as a paragraph under the heading "Playing Outside." Draw squiggly lines under the three sentences about playing inside, and then number them in the order you think makes the most sense. Then, write the sentences as a paragraph under the heading "Playing Inside."

When I am inside, I can play hide-and-seek with my pals.

When I am outside, I can play sports like kickball and baseball with my buddies.

I like playing outside.

I can also read books when I am inside.

Playing inside is fun, too.

I can also ride my bike or rollerblade when I am outside.

Playing Outside		
Playing Inside		



Write a Paragraph

Write one paragraph about what you like about summer.
Summer
Write one paragraph about what is good about winter.
Winter

Write one paragraph about which season you like better. Which is better?

Dolley Madison

- 1. As the wife of the president of the United States, Dolley Madison was called ______.
 - A. Mrs. President
 - B. Queen Dolley
 - C. the First Lady
- 2. Which of the following best describes the Quakers?
 - A. They believed in living a simple life.
 - B. They believed in many gods.
 - C. They believed that fancy churches are pleasing to God.
- 3. What was the name of the house in Washington, D.C., where the president and the First Lady lived?
 - A. The Capitol
 - B. The Washington House
 - C. The President's House

was president.	y Madison was helpful to her hus	



Glossary for The War of 1812

A

anthem—an important song

army—a group of soldiers trained to fight on land

B

branch—one of three major parts of the government

British—people who are from Great Britain

C

Capitol—the building in Washington, D.C., where Congress meets

charge—to rush into (charged)

charming—pleasing or delightful

commander—a high-ranking officer in the military

\Box

declare war—to officially say that one country will start a war with another country (**declaring war**)

defeat—loss such as in a battle or contest

diplomat—a person who represents his or her country (diplomats)

distant—far away

document—an official or important paper

drape—curtain (drapes)

F

flee—to run away from danger

fort—a large building constructed to survive enemy attacks (forts)

G

gallantly—impressively

general—a high-ranking officer in the military

H

hail—to greet or see (hailed)

harbor—an area of calm, deep water near land, where ships can safely put down their anchors

heavy blow—a difficult loss to deal with

hickory—a tree with very hard wood

hostess—a woman who entertains guests at an event

I

imagine—to think or believe something

impressment—the state of being forced to serve in the British Navy (impressed)

inspired—wanted to do something

K

knotty—having many dark marks where branches once grew

M

mast—the tall pole on a ship to which the sails are attached (masts)

meeting hall—an indoor space where many people can gather (meeting halls)

merchant—a person who sells things (merchants)

monarchy—a government ruled by a king or queen (**monarchies**)

mortar—a type of cannon (mortars)

mouth—the place where a river enters the ocean

N

national—relating to a nation or country

navy—a group of soldiers trained to fight battles at sea on board ships

niece—the daughter of your brother or sister (**nieces**)

 \bigcirc

open fire—to shoot a weapon in order to start a fight or battle (opened fire)
oppose—to be against something (opposed)
orphan—a child whose parents are no longer alive

P

panic—to suddenly become very scared (panicked)

patriotic—having or showing support and love for your country

peace—a state of no war or fighting

perilous—dangerous

pile up—to collect (piled up)

pitch in—to help with (pitched in)

plank—a long, thich board (planks)

port—a place on the water near land, where ships load and unload cargo

proof—something showing that something else is true or correct

Q

Quaker—a person who belonged to the Quaker faith, also known as the "Religious Society of Friends." During colonial times, Quakers did not wear fancy, colorful clothing. They also did not think it proper to dance or attend parties.

R

ragtag—disorganized and made up of many different types

rampart—the wall of a fort (ramparts)

ransacked—searched in order to steal and cause damage

rocket—a type of missile (rockets)

S

salute—to show respect (saluting)

soot—the black powder left behind when something burns

state dinner—a special dinner hosted by the president of the United States for important people (**state dinners**)

stitching—sewing (stitched)

streak—to move quickly (streaking)

string—a series

support the troops—to provide encouragement and sometimes food and supplies to soldiers

Supreme Court—the highest court of law in the United States

T

toast—to raise a glass and drink in honor of someone or something (toasted)

torch—a piece of wood that burns at one end (torches)

trader—someone who exchanges something to get something in return (**traders**, **traded**, **trading**, **trade**)

treaty—a formal agreement between countriestrunk—a large box or crate used to carry things

U

upbringing—the way a child is raised

U.S. Congress—the people elected to make laws for the United States



widow—a woman whose husband has passed away

CORE KNOWLEDGE LANGUAGE ARTS

Series Editor-in-Chief E. D. Hirsch, Jr.

President Linda Bevilacqua

EDITORIAL STAFF

Carolyn Gosse, Senior Editor - Preschool Khara Turnbull, Materials Development Manager Michelle L. Warner, Senior Editor - Listening & Learning

Mick Anderson Robin Blackshire Maggie Buchanan Paula Coyner Sue Fulton Sara Hunt Erin Kist Robin Luecke Rosie McCormick Cynthia Peng Liz Pettit Ellen Sadler Deborah Samley Diane Auger Smith Sarah Zelinke

DESIGN AND GRAPHICS STAFF

Scott Ritchie, Creative Director

Kim Berrall Michael Donegan Liza Greene Matt Leech Bridget Moriarty Lauren Pack

CONSULTING PROJECT MANAGEMENT SERVICES

ScribeConcepts.com

Additional Consulting Services

Ang Blanchette Dorrit Green Carolyn Pinkerton

ACKNOWLEDGMENTS

These materials are the result of the work, advice, and encouragement of numerous individuals over many years. Some of those singled out here already know the depth of our gratitude; others may be surprised to find themselves thanked publicly for help they gave quietly and generously for the sake of the enterprise alone. To helpers named and unnamed we are deeply grateful.

CONTRIBUTORS TO EARLIER VERSIONS OF THESE MATERIALS

Susan B. Albaugh, Kazuko Ashizawa, Nancy Braier, Kathryn M. Cummings, Michelle De Groot, Diana Espinal, Mary E. Forbes, Michael L. Ford, Ted Hirsch, Danielle Knecht, James K. Lee, Diane Henry Leipzig, Martha G. Mack, Liana Mahoney, Isabel McLean, Steve Morrison, Juliane K. Munson, Elizabeth B. Rasmussen, Laura Tortorelli, Rachael L. Shaw, Sivan B. Sherman, Miriam E. Vidaver, Catherine S. Whittington, Jeannette A. Williams

We would like to extend special recognition to Program Directors Matthew Davis and Souzanne Wright who were instrumental to the early development of this program.

SCHOOLS

We are truly grateful to the teachers, students, and administrators of the following schools for their willingness to field test these materials and for their invaluable advice: Capitol View Elementary, Challenge Foundation Academy (IN), Community Academy Public Charter School, Lake Lure Classical Academy, Lepanto Elementary School, New Holland Core Knowledge Academy, Paramount School of Excellence, Pioneer Challenge Foundation Academy, New York City PS 26R (The Carteret School), PS 30X (Wilton School), PS 50X (Clara Barton School), PS 96Q, PS 102X (Joseph O. Loretan), PS 104Q (The Bays Water), PS 214K (Michael Friedsam), PS 223Q (Lyndon B. Johnson School), PS 308K (Clara Cardwell), PS 333Q (Goldie Maple Academy), Sequoyah Elementary School, South Shore Charter Public School, Spartanburg Charter School, Steed Elementary School, Thomas Jefferson Classical Academy, Three Oaks Elementary, West Manor Elementary.

And a special thanks to the CKLA Pilot Coordinators Anita Henderson, Yasmin Lugo-Hernandez, and Susan Smith, whose suggestions and day-to-day support to teachers using these materials in their classrooms was critical.



CREDITS

Every effort has been taken to trace and acknowledge copyrights. The editors tender their apologies for any accidental infringement where copyright has proved untraceable. They would be pleased to insert the appropriate acknowledgment in any subsequent edition of this publication. Trademarks and trade names are shown in this publication for illustrative purposes only and are the property of their respective owners. The references to trademarks and trade names given herein do not affect their validity.

All photographs are used under license from Shutterstock, Inc. unless otherwise noted.



Unit 6 Workbook

Skills Strand GRADE 2

The Core Knowledge Foundation www.coreknowledge.org